

PREPARING for the

What's Inside:

ACT

- Full-Length Practice Tests, including a Writing Test
- Information about the Optional Writing Test
- Strategies to Prepare for the Tests
- What to Expect on Test Day



This booklet is provided free of charge.

Esta publicación también se puede ver o descargar en español en www.actstudent.org/testprep/index.html.





MATHEMATICS TEST

60 Minutes—60 Questions

DIRECTIONS: Solve each problem, choose the correct answer, and then fill in the corresponding oval on your answer document.

Do not linger over problems that take too much time. Solve as many as you can; then return to the others in the time you have left for this test.

You are permitted to use a calculator on this test. You may use your calculator for any problems you choose,

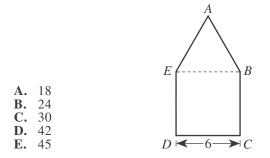
- **1.** |7-3| |3-7| = ?**A.** -8 **B.** −6 **C.** -4 **D.** 0
 - E. 8
- 2. A consultant charges \$45 for each hour she works on a consultation, plus a flat \$30 consulting fee. How many hours of work are included in a \$210 bill for a consultation?
 - **F.** $2\frac{4}{5}$
 - **G.** 4
 - **H.** $4\frac{2}{3}$
 - **J.** $5\frac{1}{2}$
 - **K.** 7
- 3. Vehicle A averages 14 miles per gallon of gasoline, and Vehicle B averages 36 miles per gallon of gasoline. At these rates, how many more gallons of gasoline does Vehicle A need than Vehicle B to make a 1,008-mile trip?
 - **A.** 25
 - **B.** 28 **C.** 44

 - **D.** 50 **E.** 72
- 4. $t^2 59t + 54 82t^2 + 60t$ is equivalent to:
 - **F.** $-26t^2$
 - **G.** $-26t^6$
 - **H.** $-81t^4 + t^2 + 54$
 - **J.** $-81t^2 + t + 54$
 - **K.** $-82t^2 + t + 54$
- ACT-64E-PRACTICE

but some of the problems may best be done without using a calculator.

Note: Unless otherwise stated, all of the following should be assumed.

- 1. Illustrative figures are NOT necessarily drawn to scale.
- 2. Geometric figures lie in a plane.
- 3. The word *line* indicates a straight line.
- 4. The word average indicates arithmetic mean.
- 5. The figure below is composed of square BCDE and equilateral triangle $\triangle ABE$. The length of \overline{CD} is 6 inches. What is the perimeter of ABCDE, in inches?



- 6. The expression (4z + 3)(z 2) is equivalent to:
 - **F.** $4z^2 5$
 - **G.** $4z^2 6$
 - **H.** $4z^2 3z 5$
 - **J.** $4z^2 5z 6$
 - **K.** $4z^2 + 5z 6$
- 7. If 40% of a given number is 8, then what is 15% of the given number?
 - **A.** 1.2 **B.** 1.8
 - **C.** 3.0
 - **D.** 5.0 **E.** 6.5
- 8. The 6 consecutive integers below add up to 447.

x - 2x - 1х x + 1x + 2x + 3

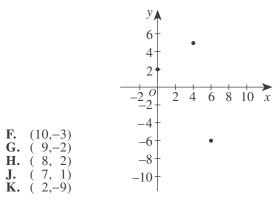
What is the value of *x* ?

- **F.** 72
- **G.** 73 **H.** 74
- **J.** 75 **K.** 76

GO ON TO THE NEXT PAGE.



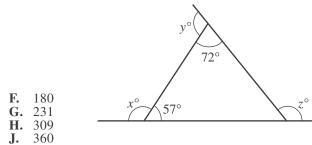
- 9. In the standard (x,y) coordinate plane, point M with coordinates (5,4) is the midpoint of \overline{AB} , and B has coordinates (7,3). What are the coordinates of A?
 - **A.** (17,11)
 - **B.** (9, 2)
 - C. (6, 3.5)
 - **D.** (3, 5)
 - **E.** (-3,-5)
- 10. Rectangle ABCD has vertices A(4,5), B(0,2), and C(6,-6). These vertices are graphed below in the standard (x,y) coordinate plane. What are the coordinates of vertex D?



11. Daisun owns 2 sportswear stores (X and Y). She stocks 3 brands of T-shirts (A, B, and C) in each store. The matrices below show the numbers of each type of T-shirt in each store and the cost for each type of T-shirt. The value of Daisun's T-shirt inventory is computed using the costs listed. What is the total value of the T-shirt inventory for Daisun's 2 stores?

	А	В	С		Cost
X Y	$\begin{bmatrix} 100\\ 120 \end{bmatrix}$	200 50	150 100	A B C	\$ 5 \$10 \$15

- A. \$2.200
- **B.** \$2,220
- C. \$4,965
- **D.** \$5,450
- **E.** \$7,350
- 12. Given the triangle shown below with exterior angles that measure x° , y° , and z° as shown, what is the sum of x, y, and z?



K. Cannot be determined from the given information

Use the following information to answer questions 13-15.

A poll of 200 registered voters was taken before the election for mayor of Springdale. All 200 voters indicated which 1 of the 4 candidates they would vote for. The results of the poll are given in the table below.

Candidate	Number of voters
Blackcloud	50
Lue	80
Gomez	40
Whitney	30

- 13. What percent of the voters polled chose Whitney in the poll?
 - **A.** 15% **B.** 20% **C.** 25% **D.** 30%
 - **E.** 40%
- 14. If the poll is indicative of how the 10,000 registered voters of Springdale will actually vote in the election, which of the following is the best estimate of the number of votes Lue will receive in the election?
 - 1,500 F.
 - **G.** 2,500
 - **H.** 4,000
 - J. 5,000 K. 8,000
- 15. If the information in the table were converted into a circle graph (pie chart), then the central angle of the sector for Gomez would measure how many degrees?
 - 54° Α.
 - 72° **B**.
 - 90° С.
 - D. 108°
 - 144° E.
- 16. In square ABCE shown below, D is the midpoint of \overline{CE} . Which of the following is the ratio of the area of $\triangle ADE$ to the area of $\triangle ADB$?
 - **F.** 1:1 **G.** 1:2 **H.** 1:3 **J.** 1:4 **K.** 1:8





17. Which of the following is the slope of a line parallel to the line $y = \frac{2}{3}x - 4$ in the standard (x,y) coordinate plane?

- **B.** $-\frac{3}{2}$
- C. 2
- $\frac{3}{2}$ D.
- $\frac{2}{3}$ E.
- 18. Janelle cut a board 30 feet long into 2 pieces. The ratio of the lengths of the 2 pieces is 2:3. What is the length, to the nearest foot, of the shorter piece?
 - F.
 - **G.** 6 **H.** 12

 - **J.** 15 **K.** 18
- **19.** What is the smallest integer greater than $\sqrt{58}$?
 - 4 **A**.
 - **B**. 7
 - C. 8 **D.** 10
 - **E.** 30
- 20. Sergio plans to paint the 4 walls of his room with 1 coat of paint. The walls are rectangular, and, according to his measurements, each wall is 10 feet by 15 feet. He will not need to paint the single 3-foot-by-5-foot rectangular window in his room and the $3\frac{1}{2}$ -foot-by-7-foot rectangular door. Sergio knows that each gallon of paint covers between 300 and 350 square feet. If only 1-gallon cans of paint are available, which of the following is the minimum number of cans of paint Sergio needs to buy to paint his walls?
 - F.
 - G. 2 H. 3
 - 4 J.
 - K. 5

- **22.** For all a > 1, the expression $\frac{3a^4}{3a^6}$ equals:
 - $\frac{1}{2}$ F.

D. E.

G. $-a^2$

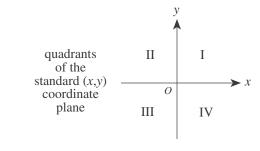
A. −4 and 2 **B.** −2 and 0

C. −2 and 4 0 and 2

6 and 8

- a^2 H.
- **J.** $-\frac{1}{a^2}$
- K.
- 23. If point *M* has a nonzero *x*-coordinate and a nonzero y-coordinate and the coordinates have opposite signs, then point M must be located in which of the 4 quadrants labeled below?

21. What values of x are solutions for $x^2 + 2x = 8$?

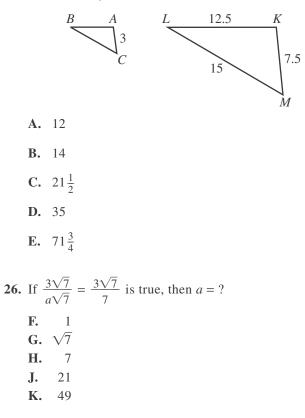


- **A.** I only**B.** III only
- C. I or III only
- D. I or IV only
- E. II or IV only
- 24. The fixed costs of manufacturing basketballs in a factory are \$1,400.00 per day. The variable costs are \$5.25 per basketball. Which of the following expressions can be used to model the cost of manufacturing b basketballs in $1 \, day?$
 - **F.** \$1,405.25*b*
 - **G.** \$5.25*b* \$1,400.00
 - **H.** \$1,400.00*b* + \$5.25
 - **J.** \$1,400.00 \$5.25*b*
 - **K.** \$1,400.00 + \$5.25b



25. In the figure below, where $\triangle ABC \sim \triangle KLM$, lengths given are in centimeters. What is the perimeter, in centimeters, of $\triangle ABC$?

(Note: The symbol ~ means "is similar to.")



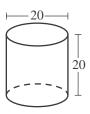
- **27.** A hot-air balloon 70 meters above the ground is falling at a constant rate of 6 meters per second while another hot-air balloon 10 meters above the ground is rising at a constant rate of 15 meters per second. To the nearest tenth of a second, after how many seconds will the 2 balloons be the same height above the ground?
 - **A.** 8.9
 - **B.** 6.7
 - **C.** 2.9
 - **D.** 0.4
 - **E.** 0.2
- **28.** A hiking group will go from a certain town to a certain village by van on 1 of 4 roads, from the village to a waterfall by riding bicycles on 1 of 2 bicycle paths, and then from the waterfall to their campsite by hiking on 1 of 6 trails. How many routes are possible for the hiking group to go from the town to the village to the waterfall to their campsite?

F.	6
-	-

- **G.** 12
- **H.** 24
- **J.** 48 **K.** 220

- **29.** Cube A has an edge length of 2 inches. Cube B has an edge length double that of Cube A. What is the volume, in cubic inches, of Cube B ?
 - **A.** 4 **B.** 8
 - **C.** 16
 - **D.** 32**E.** 64
- **30.** A formula used to compute the current value of a savings account is $A = P(1 + r)^n$, where A is the current value; P is the amount deposited; r is the rate of interest for 1 compounding period, expressed as a decimal; and n is the number of compounding periods. Which of the following is closest to the value of a savings account after 5 years if \$10,000 is deposited at 4% annual interest compounded yearly?
 - **F.** \$10,400
 - **G.** \$12,167
 - **H.** \$42,000 **J.** \$52,000
 - **K.** \$53,782
- **31.** A right circular cylinder is shown in the figure below, with dimensions given in centimeters. What is the total surface area of this cylinder, in square centimeters?

(Note: The total surface area of a cylinder is given by $2\pi r^2 + 2\pi rh$ where *r* is the radius and *h* is the height.)





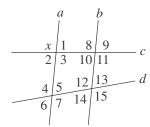
- **E.** 1,600π
- **32.** Given f(x) = 4x + 1 and $g(x) = x^2 2$, which of the following is an expression for f(g(x))?
 - F. $-x^2 + 4x + 1$ G. $x^2 + 4x - 1$ H. $4x^2 - 7$ J. $4x^2 - 1$
 - **K.** $16x^2 + 8x 1$



33. The table below shows the total number of goals scored in each of 43 soccer matches in a regional tournament. What is the average number of goals scored per match, to the nearest 0.1 goal?

Total number of goals in a match	Number of matches with this total
0	4
1	10
2	5
3	9
4	7
5	5
6	1
7	2

- **A.** 1.0
- **B.** 2.8 **C.** 3.0
- **D.** 6.1
- **E.** 17.1
- **34.** Lines *a*, *b*, *c*, and *d* are shown below and $a \parallel b$. Which of the following is the set of all angles that *must* be supplementary to $\angle x$?



- **F.** {1, 2}
- **G.** {1, 2, 5, 6}
- **H.** {1, 2, 9, 10}
- **J.** {1, 2, 5, 6, 9, 10}
- **K.** {1, 2, 5, 6, 9, 10, 13, 14}

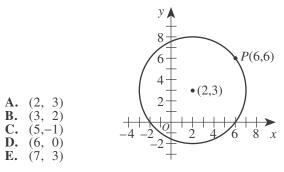
35. $(3x^3)^3$ is equivalent to:

- **A.** x **B.** $9x^6$ **C.** $9x^9$ **D.** $27x^6$
- **E.** $27x^9$
- **36.** Which of the following is equivalent to the inequality 4x 8 > 8x + 16?

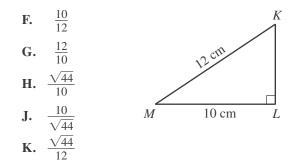
F.	x < -6
G.	x > -6
H.	x < -2

- **J.** x < 2**J.** x > 2
- **K.** x < 6

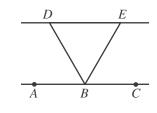
37. As shown in the standard (x,y) coordinate plane below, P(6,6) lies on the circle with center (2,3) and radius 5 coordinate units. What are the coordinates of the image of *P* after the circle is rotated 90° clockwise (\subset) about the center of the circle?



38. For right triangle $\triangle KLM$ below, what is sin $\angle M$?



39. In the figure below, *B* lies on \overline{AC} , \overline{BD} bisects $\angle ABE$, and \overline{BE} bisects $\angle CBD$. What is the measure of $\angle DBE$?

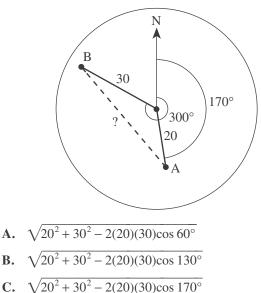


- **A.** 90° **B.** 60°
- **C.** 45°
- **D.** 30°
- E. Cannot be determined from the given information
- **40.** If there are 8×10^{12} hydrogen molecules in a volume of 4×10^4 cubic centimeters, what is the average number of hydrogen molecules per cubic centimeter?
 - **F.** 5×10^{-9} **G.** 2×10^{3}
 - **H.** 2×10^8
 - **J.** 32×10^{16}
 - **K.** 32×10^{48}



41. In the figure below, a radar screen shows 2 ships. Ship A is located at a distance of 20 nautical miles and bearing 170°, and Ship B is located at a distance of 30 nautical miles and bearing 300°. Which of the following is an expression for the straight-line distance, in nautical miles, between the 2 ships?

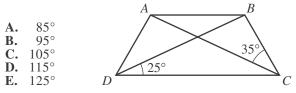
(Note: For $\triangle ABC$ with side of length *a* opposite $\angle A$, side of length b opposite $\angle B$, and side of length c opposite $\angle C$, the law of cosines states $c^2 = a^2 + b^2 - 2ab \cos \angle C.$



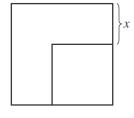
- $\sqrt{20^2 + 30^2 2(20)(30)\cos 300^\circ}$ D.
- $\sqrt{20^2 + 30^2 2(20)(30)\cos 470^\circ}$ E.
- **42.** What rational number is halfway between $\frac{1}{5}$ and $\frac{1}{3}$?
 - $\frac{1}{2}$ F. $\frac{1}{4}$ G. H. $\frac{4}{15}$ J. K.

B.

43. In isosceles trapezoid *ABCD*, \overline{AB} is parallel to \overline{DC} , $\angle BDC$ measures 25°, and $\angle BCA$ measures 35°. What is the measure of $\angle DBC$?



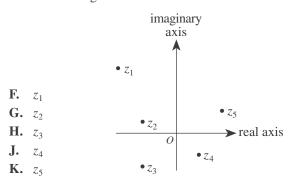
44. In the figure below, the area of the larger square is 50 square centimeters and the area of the smaller square is 18 square centimeters. What is x, in centimeters?



- F. 2 G. $2\sqrt{2}$ H. $4\sqrt{2}$ J. 16 **K.** 32
- **45.** Which of the following is a rational number?
 - A. $\sqrt{2}$ B. $\sqrt{\pi}$
 - C. $\sqrt{7}$ D. E.
- **46.** If a < b, then |a b| is equivalent to which of the following?
 - F. a + b**G.** -(a+b)**H.** $\sqrt{a-b}$ **J.** *a* − *b*
 - **K.** -(a-b)
- 47. Tom has taken 5 of the 8 equally weighted tests in his U.S. History class this semester, and he has an average score of exactly 78.0 points. How many points does he need to earn on the 6th test to bring his average score up to exactly 80.0 points?
 - **A.** 90
 - **B.** 88
 - **C.** 82
 - **D.** 80 **E.** 79



48. In the complex plane, the horizontal axis is called the real axis and the vertical axis is called the *imaginary* axis. The complex number a + bi graphed in the complex plane is comparable to the point (a,b) graphed in the standard (x,y) coordinate plane. The *modulus* of the complex number a + bi is given by $\sqrt{a^2 + b^2}$. Which of the complex numbers z_1 , z_2 , z_3 , z_4 , and z_5 below has the greatest modulus?



- 49. In the real numbers, what is the solution of the equation $8^{2x+1} = 4^{1-x}$?
 - A. $-\frac{1}{3}$ **B.** $-\frac{1}{4}$ _1 C

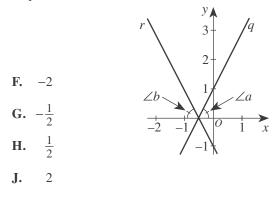
- $\frac{1}{7}$ E.
- **50.** The graph of the trigonometric function $y = 2 \cos(\frac{1}{2}x)$
 - y 0 -2 2 6 2

The function is:

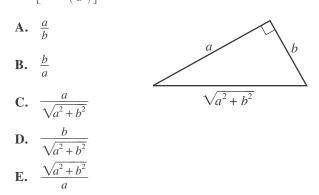
is shown below.

- **F.** even (that is, f(x) = f(-x) for all x). **G.** odd (that is, f(-x) = -f(x) for all x).
- H. neither even nor odd.
- **J.** the inverse of a cotangent function.
- **K.** undefined at $x = \pi$.

- 51. An integer from 100 through 999, inclusive, is to be chosen at random. What is the probability that the number chosen will have 0 as at least 1 digit?
 - 19 Α. 900 81 B. 900 90 C. 900 171 D. 900 271 E. 1,000
- **52.** In the figure below, line q in the standard (x,y)coordinate plane has equation -2x + y = 1 and intersects line r, which is distinct from line q, at a point on the x-axis. The angles, $\angle a$ and $\angle b$, formed by these lines and the x-axis are congruent. What is the slope of line r?



- K. Cannot be determined from the given information
- 53. In the right triangle below, 0 < b < a. One of the angle measures in the triangle is $\tan^{-1}\left(\frac{a}{b}\right)$. What is $\cos\left[\tan^{-1}\left(\frac{a}{b}\right)\right]$?

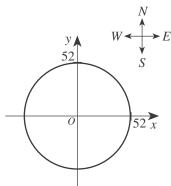


GO ON TO THE NEXT PAGE.



Use the following information to answer questions 54-56.

The radio signal from the transmitter site of radio station WGGW can be received only within a radius of 52 miles in all directions from the transmitter site. A map of the region of coverage of the radio signal is shown below in the standard (x,y) coordinate plane, with the transmitter site at the origin and 1 coordinate unit representing 1 mile.



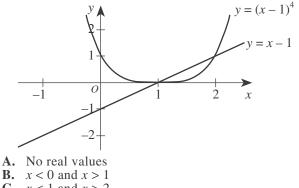
- 54. Which of the following is closest to the area, in square miles, of the region of coverage of the radio signal?
 - F. 2,120
 - G. 2,700
 - H. 4,250
 - 8,500 J.
 - 16,990 K.
- 55. Which of the following is an equation of the circle shown on the map?
 - **A.** x + y = 52**B.** $(x + y)^2 = 52$ C. $(x + y)^2 = 52^2$

 - **D.** $x^2 + y^2 = 52$
 - **E.** $x^2 + y^2 = 52^2$
- 56. The transmitter site of radio station WGGW and the transmitter site of another radio station, WGWB, are on the same highway 100 miles apart. The radio signal from the transmitter site of WGWB can be received only within a radius of 60 miles in all directions from the WGWB transmitter site. For how many miles along the highway can the radio signals of *both* stations be received?

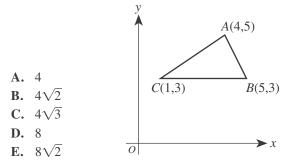
(Note: Assume the highway is straight.)

- F. 8
- **G.** 12
- **H.** 40
- 44 J. K.
- 48

57. The graphs of the equations y = x - 1 and $y = (x - 1)^4$ are shown in the standard (x,y) coordinate plane below. What real values of x, if any, satisfy the inequality $(x-1)^4 < (x-1)$?



- **C.** x < 1 and x > 2
- **D.** 0 < *x* < 1
- **E.** 1 < x < 2
- **58.** For every positive 2-digit number, x, with tens digit tand units digit u, let y be the 2-digit number formed by reversing the digits of x. Which of the following expressions is equivalent to x - y?
 - **F.** 9(t u)**G.** 9(u - t)
 - **H.** 9t u
 - **J.** 9*u t*
 - **K**. 0
- **59.** In the figure below, the vertices of $\triangle ABC$ have (x,y)coordinates (4,5), (5,3), and (1,3), respectively. What is the area of $\triangle ABC$?



- 60. The sum of an infinite geometric series with first term *a* and common ratio r < 1 is given by $\frac{a}{1-r}$. The sum of a given infinite geometric series is 200, and the common ratio is 0.15. What is the second term of this series?
 - 25.5 F. F. 25.5
 G. 30
 H. 169.85 J. 170 K. 199.85

END OF TEST 2

STOP! DO NOT TURN THE PAGE UNTIL TOLD TO DO SO. DO NOT RETURN TO THE PREVIOUS TEST.

Test 2: Mathematics—Scoring Key

			Subscor Area*	e				Subscore Area*	9
	Key	EA	AG	GT		Key	EA	AG	GT
1. 2. 3. 4. 5. 6. 7. 8.	 DGCJCJCH				31. 32. 33. 34. 35. 36. 37. 38.	D H B H E F C K			
9. 10. 11. 12. 13. 14.	D F J A H				39. 40. 41. 42. 43. 44.	B H J B G		- - -	
15. 16. 17. 18.	B G E H				45. 46. 47. 48.	E K A F		- - -	
19. 20. 21. 22. 23.	C G A K E				49. 50. 51. 52. 53.	C F D F D		 	
24. 25. 26. 27. 28.	K B G J				54. 55. 56. 57. 58.	J E G F			
29. 30.	E G				59. 60.	A F			

Number Correct (Raw Score) for:	
Pre-Alg./Elem. Alg. (EA) Subscore Area	(24)
Inter. Alg./Coord. Geo. (AG) Subscore Area	(18)
Plane Geo./Trig. (GT) Subscore Area	(18)
Total Number Correct for Math Test (EA + AG + GT)	(60)

* EA = Pre-Algebra/Elementary Algebra AG = Intermediate Algebra/Coordinate Geometry GT = Plane Geometry/Trigonometry

0964E

TABLE 1

Explanation of Procedures Used to Obtain Scale Scores from Raw Scores

On each of the four multiple-choice tests on which you marked any responses, the total number of correct responses yields a raw score. Use the table below to convert your raw scores to scale scores. For each test, locate and circle your raw score or the range of raw scores that includes it in the table below. Then, read across to either outside column of the table and circle the scale score that corresponds to that raw score. As you determine your scale scores, enter them in the blanks provided on the right. The highest possible scale score for each test is 36. The lowest possible scale score for any test on which you marked any responses is 1.

Next, compute the Composite score by averaging the four scale scores. To do this, add your four scale scores and divide the sum by 4. If the resulting number ends in a fraction, round it off to the nearest whole number. (Round down any fraction less than one-half; round up any fraction that is one-half or more.) Enter this number in the blank. This is your Composite score. The highest possible Composite score is 36. The lowest possible Composite score is 1.

ACT Test 64E	Your Scale Score
English	
Mathematics	
Reading	
Science	
Sum of scores	
Composite score (sum ÷ 4)	

NOTE: If you left a test completely blank and marked no items, do not list a scale score for that test. If any test was completely blank, do not calculate a Composite score.

	Raw Scores										
Scale Score	Test 1 English	Test 2 Mathematics	Test 3 Reading	Test 4 Science	Scale Score						
36	75	60	40	40	36						
35	73-74	59	39	39	35						
34	71-72	58	38		34						
33	70	56-57	37	38	33						
32	69	55	36	37	32						
31	67-68	54	35		31						
30	66	52-53	34	36	30						
29	65	50-51	32-33	35	29						
28	63-64	48-49	31	33-34	28						
27	62	45-47	30	32	27						
26	60-61	42-44	29	30-31	26						
25	58-59	40-41	27-28	28-29	25						
24	56-57	37-39	26	26-27	24						
23	54-55	35-36	24-25	25	23						
22	52-53	33-34	23	23-24	22						
21	49-51	31-32	22	21-22	21						
20	46-48	29-30	20-21	19-20	20						
19	43-45	26-28	19	18	19						
18	41-42	24-25	18	16-17	18						
17	39-40	21-23	16-17	15	17						
16	36-38	17-20	15	14	16						
15	33-35	14-16	14	13	15						
14	30-32	11-13	12-13	12	14						
13	28-29	9-10	11	11	13						
12	26-27	7-8	9-10	10	12						
11	24-25	6	8	9	11						
10	22-23		6-7	7-8	10						
9	20-21	5 4			9						
8	17-19	3	5	6 5	8						
7	14-16		4	4	7						
6	11-13	2	3	3							
5	8-10	_	_	_	5						
4	6-7	1	2	2	6 5 4						
3	4-5			1	3						
2	3		1	· _	2						
1	0-2	0	0	0	1						
•	÷ 2	č	, v	, š							

Your Scale Subscore												Scale Subscore	879545277008765480-
Your Sc											ding	Arts/ Literature	20 13-15 6-7 8-7 8-15 7-15 8-12 8-12 8-12 8-12 8-12 8-12 8-12 8-12
					ientary Algebra a/Coord. Geometry Trigonometry iences				Test 3 Reading	Social Studies/ Sciences	20 17-17 1-12 1-12 1-12 00 00 00 00 00		
ACT Test 64E	English	Usage/Mechanics	Rhetorical Skills	Mathematics	Pre-Algebra/Elementary Algebra	Intermed. Algebra/Coord. Geometry	Plane Geometry/Trigonometry	Reading Social Studies/Scie	Social Studies/Sciences Arts/Literature			Plane Geometry/ Trigonometry	1 2 3 4 5 6 7 8 1 1 1 1 1 1 1 1 1 1 1 1 1 1 1 1 1 1
							Raw Scores	Test 2 Mathematics	Inter. Algebra/ Coord. Geometry	1 + 1 + 1 + 1 + 1 + 1 + 1 + 1 + 1 + 1 +			
	Explanation of Procedures Used to Obtain	For each of the seven subscore areas, the total number of correct responses yields a raw score. Use the table below to convert your raw scores to scale subscores. For each of the seven subscore areas, locate and circle either the raw score or the range of raw scores that includes it in the table below. Then, read across to either outside column of the table and circle the scale subscore that corresponds to that raw score. As you determine your scale subscores, enter them in the blanks provided on the right. The highest possible scale subscore is 18. The lowest possible scale subscore is 1.				If you left a test completely blank and marked no responses, do not list any scale subscores for that test.	d no responses, do n			Pre-Algebra/ Elem. Algebra	23-24 222 22 22 23 22 24 25 21 15 21 15 20 21 25 20 21 20 20 20 20 20 20 20 20 20 20 20 20 20		
	Procedures U		For each of the seven subscore areas, the to responses vields a raw score. Use the table	or each of the s	Then, read acr	column of the table and circle the scale subs that raw score. As vou determine vour scale	the blanks provided on the right. The highest is 18. The lowest possible scale subscore is	ank and market test.			Test 1 English	Rhetorical Skills	35 33-34 32-31 29 29 25-26 25-26 25-26 15-17 15-17 15-17 15-17 11-12 111
	Scale Subs		seven subsco ds a raw score	subscores. Fo	le eluner une ra le table below.	able and circle As vou detern	vided on the right st possible so	t completely bl			Test 1	Usage/ Mechanics	38-40 37 35-36 34 34 31-32 31-32 31-32 23-24 23-28 23-24 16-17 13-15 11-12 13-15 11-12 11-12 11-12 0-4
	Exp		⁻ or each of the	scores to scale	ocale and circ ncludes it in th	column of the t hat raw score.	he blanks prov s 18. The lowe	If you left a test completely blank any scale subscores for that test				Scale Subscore	+ ۲ ۵ ۶ ۲ ۵ ۵ ۲ ۵ ۲ ۲ ۲ ۲ ۲ ۲ ۲ ۲ ۲ ۲ ۲ ۲

TABLE 2

TABLES 3A and 3B

Norms Tables

Use the norms tables below (3A and 3B) to determine your estimated percent at or below for each of your multiple-choice scale scores (3A), and for your Writing scores (3B), if applicable.

In the far left column of the multiple-choice norms table (3A), circle your scale score for the English Test (from page 63). Then read across to the percent at or below column for that test; circle or put a check mark beside the corresponding percent at or below. Use the same procedure for each test and subscore area. Use the far right column of scale scores in Table 3A, for your Science Test and Composite scores. Follow the same procedure on the Writing Test norms to get your estimated percent at or below for your Writing subscore and Combined English/Writing score.

As you mark your percents at or below, enter them in the blanks provided at the right. You may also find it helpful to compare your performance with the national mean (average) score for each of the tests, subscore areas, and the Composite as shown at the bottom of the norms tables.

	Your Estimated Percent At or Below on Practice Test			
English				
Usage/Mechanics				
Rhetorical Skills				
Mathematics				
Pre-Algebra/Elem. Alg.				
Alg./Coord. Geometry				
Plane Geometry/Trig.				
Reading				
Soc. Studies/Sciences				
Arts/Literature				
Science				
Composite				
Combined English/Writing				

Writing

3 A	N										T Test Sco 8, and 200		
Score	ENGLISH	Usage/Mechanics	Rhetorical Skills	MATHEMATICS	Pre-Algebra/Elem. Alg.	Alg./Coord. Geometry	Plane Geometry/Trig.	READING	Soc. Studies/Sciences	Arts/Literature	SCIENCE	COMPOSITE	Score
$\begin{array}{c} 36\\ 35\\ 34\\ 33\\ 32\\ 31\\ 30\\ 29\\ 28\\ 27\\ 26\\ 25\\ 24\\ 23\\ 22\\ 21\\ 20\\ 19\\ 18\\ 17\\ 16\\ 15\\ 14\\ 13\\ 12\\ 11\\ 10\\ 09\\ 08\\ 07\\ 06\\ 05\\ 04\\ 03\\ 02\\ 01\\ \end{array}$	99 99 97 96 93 91 89 86 83 87 91 89 64 42 36 64 57 74 22 10 07 42 22 10 007 03 32 227 10 01 01 01 01 01	99 97 93 89 4 78 72 4 4 26 18 11 06 03 01 01	99 99 97 93 86 80 71 60 48 36 26 16 10 06 03 01 01 01	99 99 98 97 95 93 95 93 95 93 95 93 95 95 93 95 95 93 94 74 68 62 57 74 00 2 97 40 02 01 01 01 01 01 01	99 96 92 87 74 66 57 48 39 19 08 03 01 01 01 01	99 99 98 96 23 36 23 36 23 36 13 08 05 02 01 01 01	99 99 98 95 90 83 73 63 52 37 75 15 09 06 03 02 01 01	99 99 97 95 93 91 88 85 81 78 74 70 65 59 47 41 30 24 19 06 03 01 01 01 01 01 01 01 01 01	99 98 93 88 82 76 69 50 59 50 28 17 10 05 03 01 01	99 97 92 85 77 70 64 85 55 46 38 29 221 15 09 03 01 01	99 99 99 98 97 95 94 92 89 85 78 72 65 56 48 30 22 17 13 10 07 05 03 01 01 01 01 01 01 01 01 01 01 01	99 99 99 99 97 96 94 91 88 84 80 75 69 62 55 48 40 33 26 20 14 05 02 01 01 01 01 01 01 01 01 01 01 01 01	36 35 34 33 32 29 28 27 26 25 24 23 22 21 20 19 18 17 16 15 14 13 12 11 10 09 08 07 06 05 04 03 02 10
Mean	20.6	10.3	10.7	21.0	11.0	10.5	10.5	21.4	10.8	11.0	20.9	21.1	
S.D.	6.1	3.8	3.2	5.2	3.5	2.9	3.1	6.1	3.5	3.8	4.9	5.0	

3B

National Distributions of Cumulative Percents for ACT Writing Test Scores

. . . .

`

ACT-Tested High School Graduates from 2007, 2008, and 2009

Score	English/Writing	Writing
36	99	
35	99	
34	99	
33	99	
32	99	
31	97	
30	95	
29	93	
28	90	
27	87	
26	83	
25	78	
24	73	
23	67	
22	59	
21	53	
20	44	
19	38	
18	31	
17 16	26 21	
15	16	
15	12	
14	9	
12	6	99
11	4	99
10	3	98
9	2	91
8	1	81
7	1	47
6	1	33
5	1	10
4	1	6
3	1	2
2	1	1
1	1	-
Mean	21.1	7.3
S.D.	5.5	1.6

Note: These norms are the source of the writing fest norms printed on the ACT score reports of students who take the optional Writing Test during 2009–2010. Sample size: 2,116,524.