

Cambridge International Examinations Cambridge International General Certificate of Secondary Education

| | CANDIDATE NAME | | | |
|---|--------------------|-----------------------------------------------------|-------------------|--|
| , | CENTRE NUMBER | CANDIDATE NUMBER | | |
| | | TERNATIONAL MATHEMATICS | 0607/33 | |
| | Paper 3 (Core) | May/June 2015 | | |
| | | | 1 hour 45 minutes | |
| | Candidates answ | | | |
| | Additional Materia | als: Geometrical Instruments Graphics Calculator | | |

READ THESE INSTRUCTIONS FIRST

Write your Centre number, candidate number and name on all the work you hand in.

Graphics Calculator

Write in dark blue or black pen.

Do not use staples, paper clips, glue or correction fluid.

You may use an HB pencil for any diagrams or graphs.

DO NOT WRITE IN ANY BARCODES.

Answer all the questions.

Unless instructed otherwise, give your answers exactly or correct to three significant figures as appropriate. Answers in degrees should be given to one decimal place.

For π , use your calculator value.

You must show all the relevant working to gain full marks and you will be given marks for correct methods, including sketches, even if your answer is incorrect.

The number of marks is given in brackets [] at the end of each question or part question. The total number of marks for this paper is 96.

This document consists of 16 printed pages.



www.mymathscloud.com



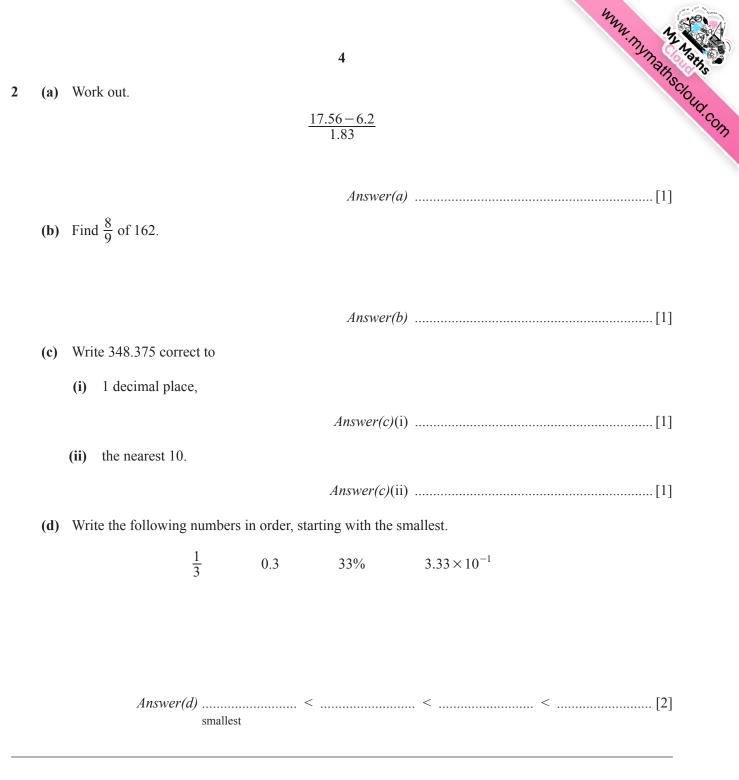
Formula List

| Area, A , of triangle, base b , height h . | $A = \frac{1}{2}bh$ |
|-----------------------------------------------------------------------|----------------------------|
| Area, A, of circle, radius r. | $A = \pi r^2$ |
| Circumference, C, of circle, radius r. | $C = 2\pi r$ |
| Curved surface area, A , of cylinder of radius r , height h . | $A=2\pi rh$ |
| Curved surface area, A , of cone of radius r , sloping edge l . | $A = \pi r l$ |
| Curved surface area, A, of sphere of radius r. | $A = 4\pi r^2$ |
| Volume, V , of prism, cross-sectional area A , length l . | V=Al |
| Volume, V , of pyramid, base area A , height h . | $V = \frac{1}{3}Ah$ |
| Volume, V , of cylinder of radius r , height h . | $V = \pi r^2 h$ |
| Volume, V , of cone of radius r , height h . | $V = \frac{1}{3}\pi r^2 h$ |
| Volume, V , of sphere of radius r . | $V = \frac{4}{3}\pi r^3$ |

www.mymathscloud.com 3 Answer all the questions. 12 13 14 15 16 From the list of numbers write down (a) one of the even numbers, (b) a prime number, (c) a multiple of 7, *Answer(c)* [1] (d) a factor of 84, *Answer(d)*[1] (e) a square number, *Answer(e)*[1] (f) a triangle number. *Answer(f)* [1]

1

[Turn over





3 A shop manager buys a box of 48 tins of beans for \$16.80.

(a) Calculate the cost of each tin of beans. Give your answer in cents.

Answer(a) cents [1]

(b) The shop manager sells each tin of beans for 75 cents.

(i) Find the profit made on each tin of beans.

Answer(b)(i) cents [1]

(ii) Calculate the percentage profit.

Answer(b)(ii)% [2]

(c) In a special offer, the shop manager reduces the selling price of 75 cents by 20%.

(i) Find the new selling price of each tin of beans.

Answer(c)(i) cents [2]

(ii) Tirza buys 8 tins of beans at the special offer price.

Find how much change she receives from \$5. Give your answer in cents.

Answer(c)(ii) cents [2]

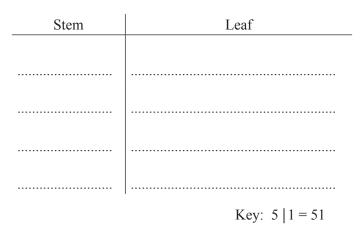


[3]

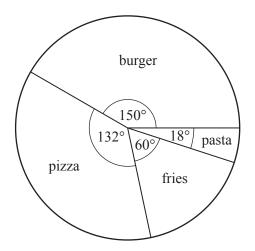
4 (a) The marks for a test taken by 20 students are recorded below.

| 56 | 73 | 42 | 55 | 63 | 59 | 65 | 48 | 77 | 65 |
|----|----|----|----|----|----|----|----|----|----|
| 73 | 64 | 52 | 41 | 78 | 62 | 73 | 49 | 55 | 64 |

Complete the ordered stem-and-leaf diagram to show this information.



(b) 60 people each choose their favourite food. The pie chart shows the results.

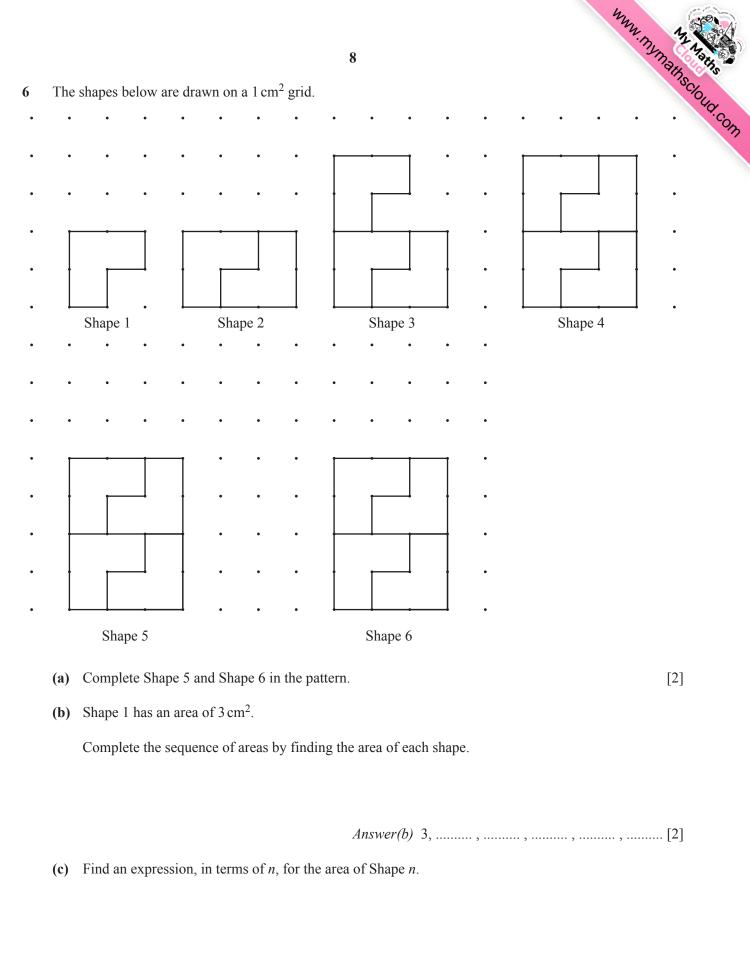


(i) Write down the most popular choice of food.

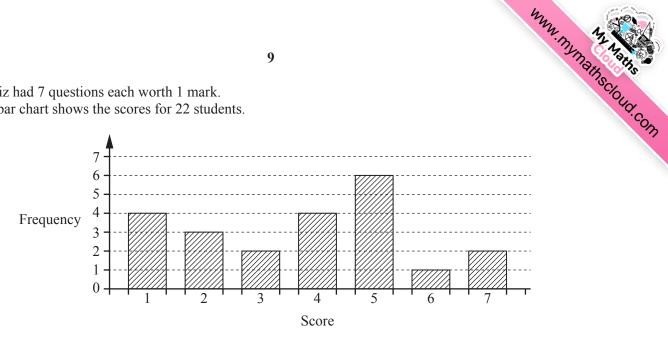
Answer(b)(i)[1]

(ii) Calculate the number of people who chose pizza.

Answer(b)(ii)[2]



7 A quiz had 7 questions each worth 1 mark. The bar chart shows the scores for 22 students.



(a) Complete the frequency table using the bar chart above.

| Score | Frequency |
|-------|-----------|
| 1 | 4 |
| 2 | |
| 3 | |
| 4 | |
| 5 | |
| 6 | |
| 7 | 2 |

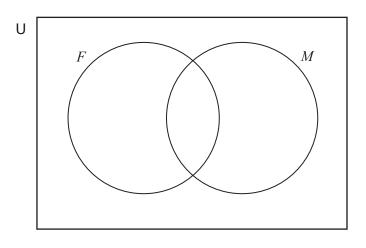
(b) Find

| (i) | the mode, | | |
|-------|--------------------------|----------------------|-----|
| | | Answer(b)(i) | [1] |
| (ii) | the range, | | |
| | | Answer(b)(ii) | [1] |
| (iii) | the median, | | |
| | | Answer(b)(iii) | [1] |
| (iv) | the mean, | | |
| | | Answer(b)(iv) | [2] |
| (v) | the interquartile range. | | |
| | | <i>Answer(b)</i> (v) | [2] |

[2]



- 8 In a class of 24 students
 - 8 study French (F)
 - 6 study Music (*M*)
 - 3 study both French and Music.
 - (a) Complete the Venn diagram.



[2]

- (b) Write down the number of elements in each of the following sets.
 - (i) $F \cap M'$

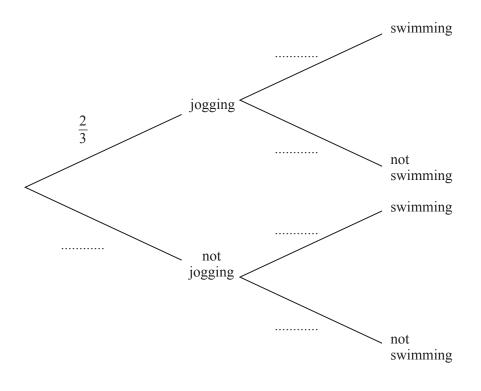
| Answer(b)(i) | | [1 |] |
|--------------|--|----|---|
|--------------|--|----|---|

(ii) $(F \cup M)'$

Answer(b)(ii)[1]



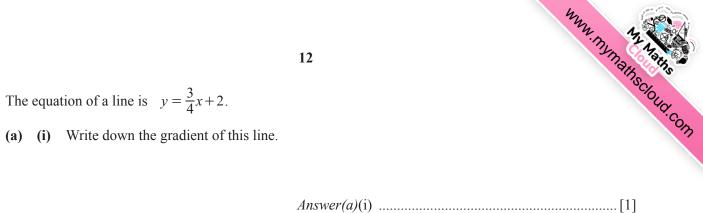
- 9 The probability that Dave goes jogging is $\frac{2}{3}$. If Dave goes jogging, the probability that he goes swimming is $\frac{3}{4}$. If Dave does not go jogging, the probability that he goes swimming is $\frac{9}{10}$.
 - (a) Complete the tree diagram.



[3]

(b) Find the probability that Dave does not go jogging and does not go swimming.

(c) Find the probability that Dave goes swimming.



(ii) Write down the co-ordinates of the point where the line crosses the *y*-axis.

Answer(a)(ii) (......) [1]

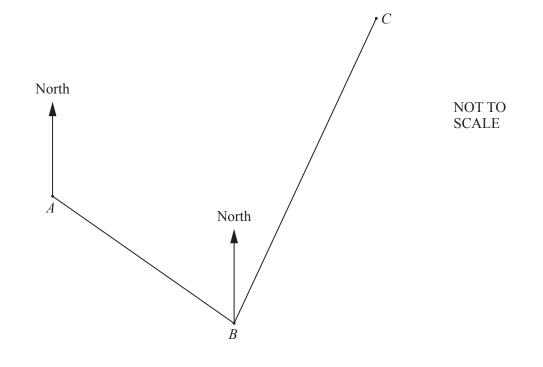
(iii) Find the co-ordinates of the point where the line crosses the *x*-axis.

Answer(a)(iii) (......) [2]

(b) Write down the equation of the line parallel to $y = \frac{3}{4}x + 2$ that passes through the point (0, -3).

Answer(b)[1]

- 11 A snail travels 3 metres from A to B on a bearing of 120°. It then travels 4.5 metres from B to C on a bearing of 030°.
 - (a) Show this information on the diagram.



(b) Angle $ABC = 90^{\circ}$.

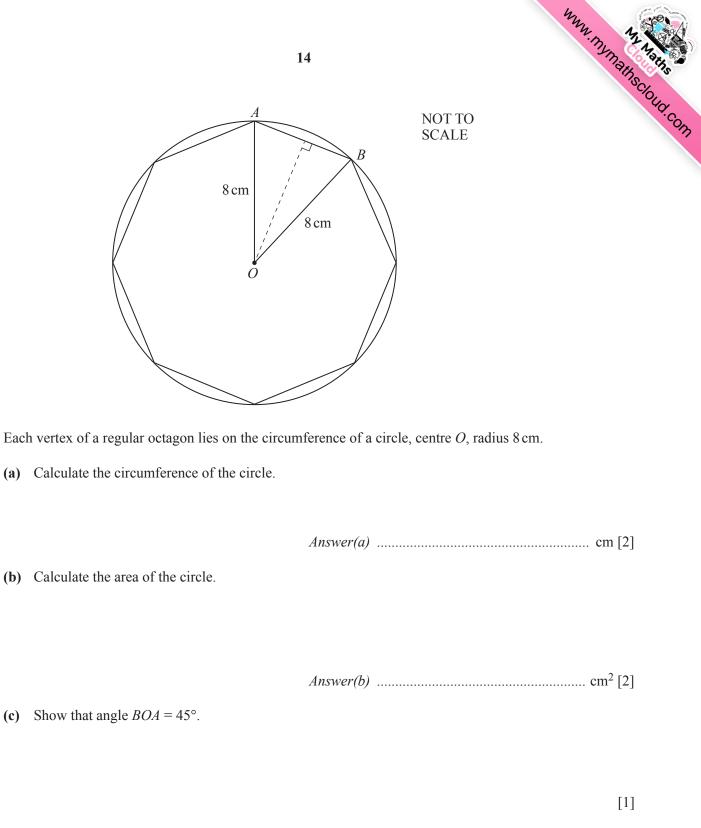
Calculate the distance AC.

Answer(b) metres [2]

(c) Use trigonometry to find the bearing of C from A.

www.mymathscloud.com

[2]



(d) Find angle *BAO*.

Answer(d) Angle $BAO = \dots [2]$



[2]

(f) (i) Use trigonometry to show that BA = 6.12 cm, correct to 3 significant figures.

15

(ii) Find the area of triangle *OAB*.

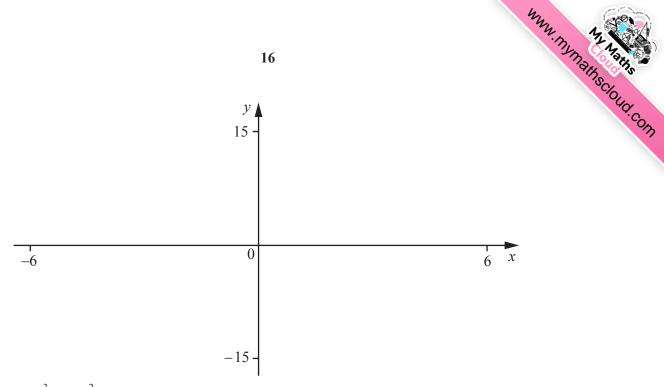
Answer(f)(ii) cm² [4]

(iii) Find the area of the octagon.

Answer(f)(iii) cm² [1]

Question 13 is printed on the next page.





 $f(x) = -0.2x^3 - 0.2x^2 + 6x$

(a) On the diagram, sketch the graph of
$$y = f(x)$$
 for $-6 \le x \le 6$

- (b) Find the co-ordinates of
 - the points where the graph crosses the *x*-axis, (i)

Answer(b)(i) (.......), (......) (......) [2]

(ii) the local minimum point.

[2]

(c) The range of f(x) for the domain $-6 \le x \le 0$ is $k \le f(x) \le 0$.

Write down the value of k.

Answer(c) $k = \dots [1]$

Permission to reproduce items where third-party owned material protected by copyright is included has been sought and cleared where possible. Every reasonable effort has been made by the publisher (UCLES) to trace copyright holders, but if any items requiring clearance have unwittingly been included, the publisher will be pleased to make amends at the earliest possible opportunity.

To avoid the issue of disclosure of answer-related information to candidates, all copyright acknowledgements are reproduced online in the Cambridge International Examinations Copyright Acknowledgements Booklet. This is produced for each series of examinations and is freely available to download at www.cie.org.uk after the live examination series.

Cambridge International Examinations is part of the Cambridge Assessment Group. Cambridge Assessment is the brand name of University of Cambridge Local Examinations Syndicate (UCLES), which is itself a department of the University of Cambridge.