

Cambridge Assessment International Education Cambridge International General Certificate of Secondary Education

CANDIDATE NAME		
 CENTRE NUMBER		CANDIDATE NUMBER
MATHEMATICS		0580/12
Paper 1 (Core)		October/November 2019
		1 hour
Candidates answe	er on the Question Paper.	
Additional Materia	ls: Electronic calculator Tracing paper (optional)	Geometrical instruments

READ THESE INSTRUCTIONS FIRST

Write your centre number, candidate number and name on all the work you hand in.

Write in dark blue or black pen.

You may use an HB pencil for any diagrams or graphs.

Do not use staples, paper clips, glue or correction fluid.

DO NOT WRITE IN ANY BARCODES.

Answer all questions.

If working is needed for any question it must be shown below that question.

Electronic calculators should be used.

If the degree of accuracy is not specified in the question, and if the answer is not exact, give the answer to three significant figures. Give answers in degrees to one decimal place.

For π , use either your calculator value or 3.142.

At the end of the examination, fasten all your work securely together.

The number of marks is given in brackets [] at the end of each question or part question. The total of the marks for this paper is 56.

This document consists of **12** printed pages.

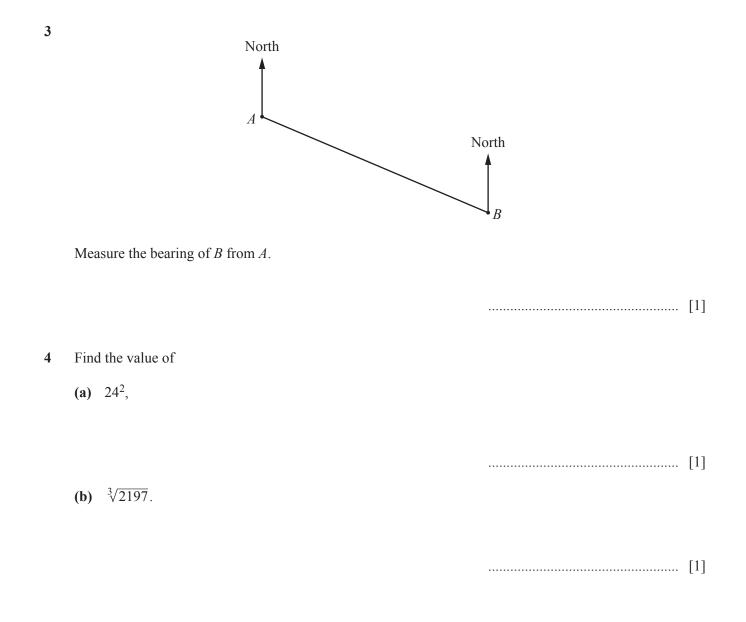
www.mymathscloud.com



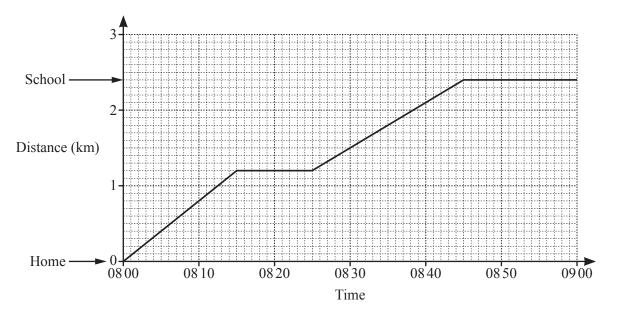
2 The lowest temperature recorded at Scott Base in Antarctica is -57.0 °C. The highest temperature recorded at Scott Base is 63.8 °C more than this.

What is the highest temperature recorded at Scott Base?

.....°C [1]



- www.mymathscloud.com 3 5 A bag contains 3 green balls, 4 red balls and 1 blue ball only. Matt takes a ball from the bag at random. Some probabilities are marked on the probability scale. В С D E F G Η Α I ł ł ł Т Г 0 0.5 Write down the letter that shows the probability that (a) Matt takes a red ball,[1] (b) Matt does not take a blue ball.[1]
- 6 Sara walks from home to school. The travel graph shows her journey.



(a) Sara stops at a shop on her way to school.

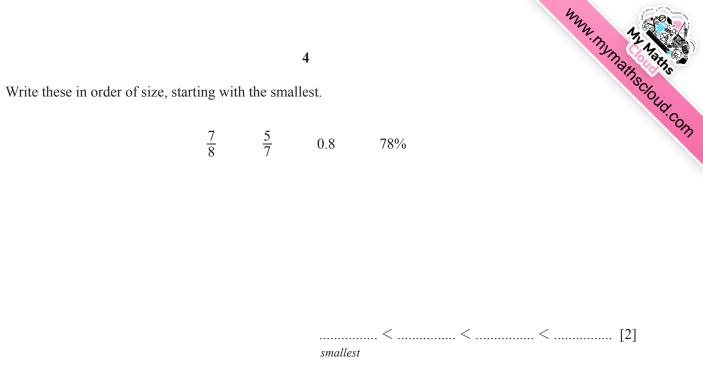
Find the distance of the shop from her home.

..... km [1]

(b) School starts at 0855.

Find the number of minutes between the time Sara arrives at school and the time school starts.

..... min [1]



8 The table shows how children in Ivan's class travel to school.

7

Travel to school	Number of children
Walk	12
Car	7
Bicycle	9
Bus	4

Ivan wants to draw a pie chart to show this information.

Find the sector angle for children who walk to school.

9 Rashid changes 30 000 rupees to dollars when the exchange rate is 1 = 68.14 rupees.

How many dollars does he receive?

www.mymathscloud.com

[2]

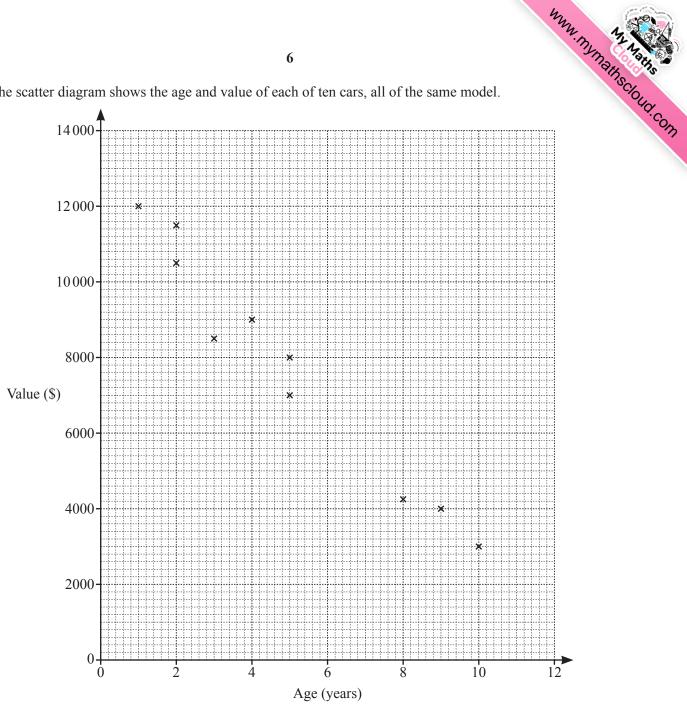
10 Complete the statements.

 $3.5 \text{ kg} = \dots g$

- $1.4 \, m^2 = \dots cm^2$
- Kiran leaves home at 9.45 am.She drives 135 km to visit a friend.She arrives at her friend's house at 11.15 am.

Work out her average speed in km/h.

...... km/h [2]



6

The scatter diagram shows the age and value of each of ten cars, all of the same model. 12

By drawing a line of best fit, estimate the value of a car that is 6 years old.

Find the value of 13


(a) $6^0 + 6^2$,

......[1]

(b) 5^{-4} .


......[1]





Shade two more small squares to give a pattern with exactly one line of symmetry. [1]

(b)



Complete the description of this pattern.

The pattern has	lines of symmetry	
and order of rotational syn	nmetry	[2]

15 These are the number of texts sent one day by each of 10 students.

18 13 15 8 9 17 12 8 6 14

(a) Write down the mode.

(b) Calculate the mean.



The diagram shows a cuboid measuring 15 cm by 12 cm by 4 cm.

15 cm

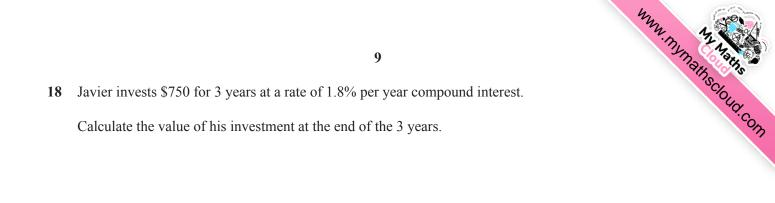
Calculate the surface area of the cuboid.

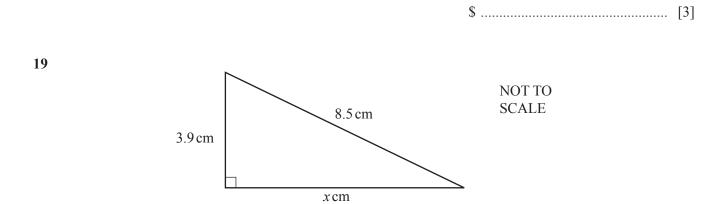
4 cm

17 Without using a calculator, work out $3\frac{5}{8} - 1\frac{2}{3}$. You must show all your working and give your answer as a mixed number in its simplest form.

8

......[3]





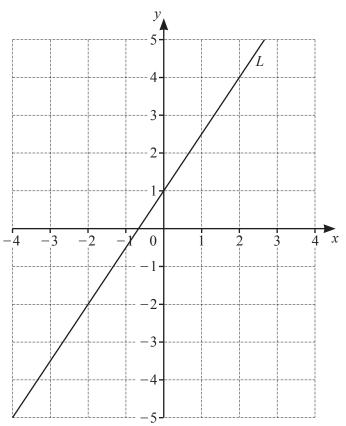
The diagram shows a right-angled triangle.

Calculate the value of *x*.

x = [3]



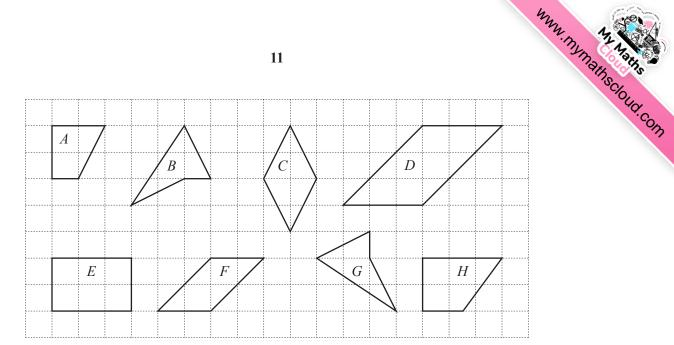
20 The line *L* is shown on the grid.



(a) Find the gradient of the line *L*.

(b) Find the equation of the line L in the form y = mx + c.

y = [1]



11

The diagram shows some quadrilaterals.

Complete the statements.

21

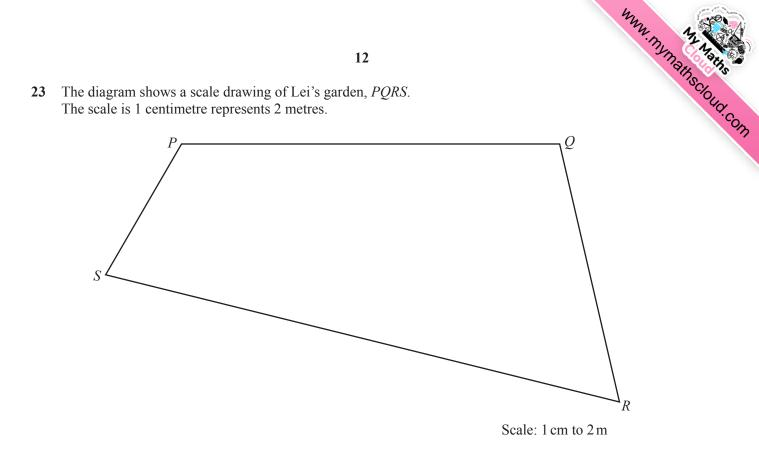
(a)	Quadrilateral is a rhombus.	[1]
(b)	Quadrilateral A is a	[1]
(c)	Quadrilaterals and are congruent.	[1]
(d)	Quadrilaterals and are similar.	[1]

- Esme buys *x* magazines at \$2.45 each and *y* cards at \$3.15 each. 22
 - (a) Write down an expression, in terms of x and y, for the total cost, in dollars, of the magazines and the cards.

(b) Esme spends \$60.55 in total. She buys 8 magazines.

How many cards does she buy?

Question 23 is printed on the next page.



Lei has a bird table in the garden that is

• equidistant from *PQ* and *QR*

and

• 13 m from *R*.

On the diagram, construct the position of the bird table. Use a ruler and compasses only and show all your construction arcs.

[4]

Permission to reproduce items where third-party owned material protected by copyright is included has been sought and cleared where possible. Every reasonable effort has been made by the publisher (UCLES) to trace copyright holders, but if any items requiring clearance have unwittingly been included, the publisher will be pleased to make amends at the earliest possible opportunity.

To avoid the issue of disclosure of answer-related information to candidates, all copyright acknowledgements are reproduced online in the Cambridge Assessment International Education Copyright Acknowledgements Booklet. This is produced for each series of examinations and is freely available to download at www.cambridgeinternational.org after the live examination series.

Cambridge Assessment International Education is part of the Cambridge Assessment Group. Cambridge Assessment is the brand name of the University of Cambridge Local Examinations Syndicate (UCLES), which itself is a department of the University of Cambridge.