

UNIVERSITY OF CAMBRIDGE INTERNATIONAL EXAMINATIONS International General Certificate of Secondary Education

NS ATHSCIOUN.CO.



CANDIDATE NAME					
CENTRE NUMBER			CANDIDATE NUMBER		

MATHEMATICS 0580/41

Paper 4 (Extended) October/November 2012

2 hours 30 minutes

Candidates answer on the Question Paper.

Additional Materials: Electronic calculator

Mathematical tables (optional)

Geometrical instruments
Tracing paper (optional)

READ THESE INSTRUCTIONS FIRST

Write your Centre number, candidate number and name on all the work you hand in.

Write in dark blue or black pen.

You may use a pencil for any diagrams or graphs.

Do not use staples, paper clips, highlighters, glue or correction fluid.

DO NOT WRITE IN ANY BARCODES.

Answer all questions.

If working is needed for any question it must be shown below that question.

Electronic calculators should be used.

If the degree of accuracy is not specified in the question, and if the answer is not exact, give the answer to three significant figures. Give answers in degrees to one decimal place.

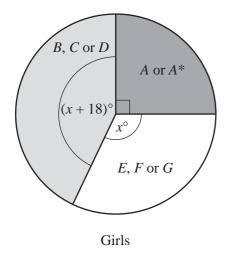
For π use either your calculator value or 3.142.

At the end of the examination, fasten all your work securely together.

The number of marks is given in brackets [] at the end of each question or part question.

The total of the marks for this paper is 130.

1



 $A \text{ or } A^*$ E, F or GB, C or D

Boys

The pie charts show information on the grades achieved in mathematics by the girls and boys at a school.

(a) For the Girls' pie chart, calculate

(i) x,

$$Answer(a)(i) x =$$
 [2]

(ii) the angle for grades B, C or D.

(b) Calculate the percentage of the **Boys** who achieved grades *E*, *F* or *G*.

(c) There were 140 girls and 180 boys.

(i) Calculate the percentage of students (girls and boys) who achieved grades A or A^* .

(ii) How many more boys than girls achieved grades B, C or D?

Answer(c)(ii)	[2]
Answer $(C)(\Pi)$	 L ² J

(d) The table shows information about the times, t minutes, taken by 80 of the girls to complete their mathematics examination.

Time taken (t minutes)	$40 < t \le 60$	$60 < t \le 80$	$80 < t \le 120$	$120 < t \le 150$
Frequency	5	14	29	32

(i) Calculate an estimate of the mean time taken by these 80 girls to complete the examination.

Answer(d)(i) n	ıın	[4]
----------------	-----	-----

(ii) On a histogram, the height of the column for the interval $60 < t \le 80$ is $2.8 \,\mathrm{cm}$.

Calculate the heights of the other three columns.

Do not draw the histogram.

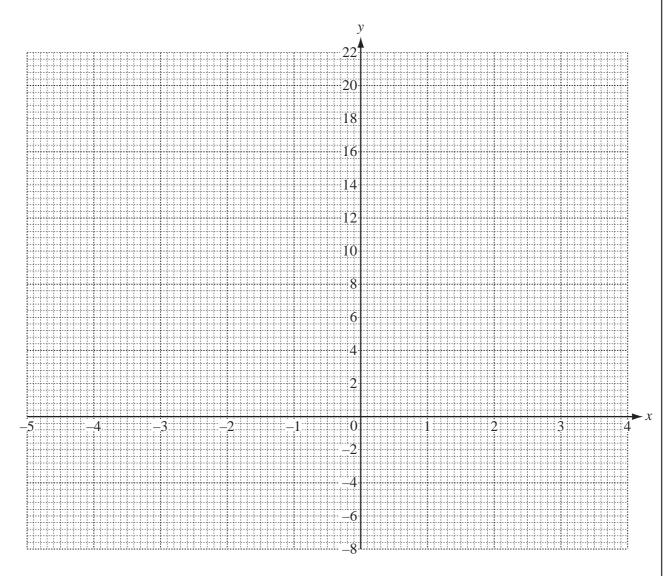
Answer(d)(ii)
$$40 < t \le 60$$
 column height = _____ cm
 $80 < t \le 120$ column height = _____ cm
 $120 < t \le 150$ column height = _____ cm [4]

(a) (i) Complete the table of values for $y = \frac{1}{2}x^3 + x^2 - 7x$. 2

х	-5	-4	-3	-2	-1	0	1	2	3	4
y	-2.5	12	16.5		7.5	0		-6	1.5	

[3]

(ii) On the grid, draw the graph of $y = \frac{1}{2}x^3 + x^2 - 7x$ for $-5 \le x \le 4$.



[4]

(b) Use your graph to solve the equation $\frac{1}{2}x^3 + x^2 - 7x = 2$.

© UCLES 2012

raph where $x = \frac{1}{2} \frac{1}{2$

(c) By drawing a suitable tangent, calculate an estimate of the gradient of the graph where x = x

- (d) (i) On the grid draw the line y = 10 5x for $-2 \le x \le 3$. [3]
 - (ii) Use your graphs to solve the equation $\frac{1}{2}x^3 + x^2 7x = 10 5x$.

$$Answer(d)(ii) x =$$
 [1]

Mun. My Maths or's Con

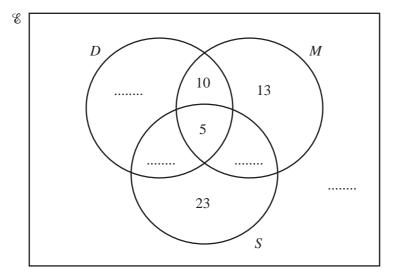
3 90 students are asked which school clubs they attend.

 $D = \{ \text{students who attend drama club} \}$

 $M = \{ \text{students who attend music club} \}$

 $S = \{ \text{ students who attend sports club} \}$

- 39 students attend music club.
- 26 students attend **exactly two** clubs.
- 35 students attend drama club.



(a) Write the four missing values in the Venn diagram.

[4]

- **(b)** How many students attend
 - (i) all three clubs,

Answer(b)(i)	 [1]

(ii) one club only?

Answer(b)(ii) [1]

- (c) Find
 - (i) $n(D \cap M)$,

Answer(c)(i) [1]

(ii) $n((D \cap M) \cap S')$.

Answer(c)(ii) [1]

© UCLES 2012

(d)	One	e of the 90 students is chosen at random.			nar,
	Fin	d the probability that the student			
	(i)	only attends music club,			
	(ii)	attends both music and drama clubs.	Answer(d)(i)		[1]
			Answer(d)(ii)		[1]
(e)	Tw	o of the 90 students are chosen at random without	out replacement.		
	Fin	d the probability that			
	(i)	they both attend all three clubs,			
	(ii)	one of them attends sports club only and the o		sic club only.	[2]
			<i>Answer(e)</i> (ii)		[3]

4 (a) Solve the equations.

(i)
$$4x - 7 = 8 - 2x$$

$$Answer(a)(i) x =$$
 [2]

(ii)
$$\frac{x-7}{3} = 2$$

$$Answer(a)(ii) x =$$
 [2]

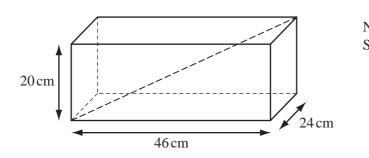
- **(b)** Simplify the expressions.
 - (i) $(3xy^4)^3$

$$Answer(b)(i)$$
 [2]

(ii)
$$(16a^6b^2)^{\frac{1}{2}}$$

(iii)
$$\frac{x^2 - 7x - 8}{x^2 - 64}$$

5 (a)



NOT TO SCALE

Jose has a fish tank in the shape of a cuboid measuring 46 cm by 24 cm by 20 cm.

Calculate the length of the diagonal shown in the diagram.

Answer(a)	cm	[3]
		L- J

(b) Maria has a fish tank with a volume of 20 000 cm³.

Write the volume of Maria's fish tank as a percentage of the volume of Jose's fish tank.

(c) Lorenzo's fish tank is mathematically similar to Jose's and double the volume.

Calculate the dimensions of Lorenzo's fish tank.

(d) A sphere has a volume of 20 000 cm³. Calculate its radius. [The volume, V, of a sphere with radius r is $V = \frac{4}{3}\pi r^3$.]

Answer(d)		cm	[3]
Answer (u)	•••••	CIII	Ĺ

6 (a)
$$\mathbf{a} = \begin{pmatrix} -2 \\ 3 \end{pmatrix}$$
 $\mathbf{b} = \begin{pmatrix} 2 \\ -7 \end{pmatrix}$ $\mathbf{c} = \begin{pmatrix} -10 \\ 21 \end{pmatrix}$

(i) Find $2\mathbf{a} + \mathbf{b}$.

Answer(a)(i)		[1]

(ii) Find $|\mathbf{b}|$.

(iii) $m\mathbf{a} + n\mathbf{b} = \mathbf{c}$

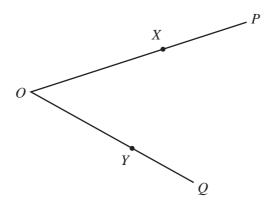
Find the values of *m* and *n*. Show all your working.

$$Answer(a)(iii) m =$$

$$n =$$
 [6]

© UCLES 2012

(b)



NOT TO SCALE

In the diagram, OX:XP = 3:2 and OY:YQ = 3:2. $\overrightarrow{OP} = \mathbf{p}$ and $\overrightarrow{OQ} = \mathbf{q}$.

(i) Write \overrightarrow{PQ} in terms of **p** and **q**.

 $Answer(b)(i) \overrightarrow{PQ} =$ [1]

(ii) Write \overrightarrow{XY} in terms of **p** and **q**.

 $Answer(b)(ii) \overrightarrow{XY} =$ [1]

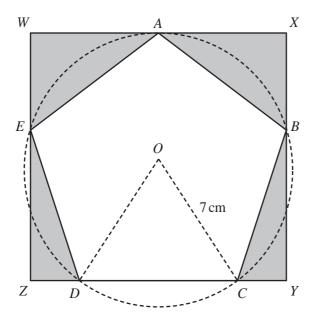
(iii) Complete the following sentences.

The lines XY and PQ are

The triangles OXY and OPQ are

The ratio of the area of triangle *OXY* to the area of triangle *OPQ* is : [3]

7



NOT TO SCALE

The vertices A, B, C, D and E of a regular pentagon lie on the circumference of a circle, centre O, radius 7 cm.

They also lie on the sides of a rectangle WXYZ.

- (a) Show that
 - (i) angle $DOC = 72^{\circ}$,

Answer(a)(i)

[1]

(ii) angle $DCB = 108^{\circ}$,

Answer(a)(ii)

[2]

(iii) angle $CBY = 18^{\circ}$.

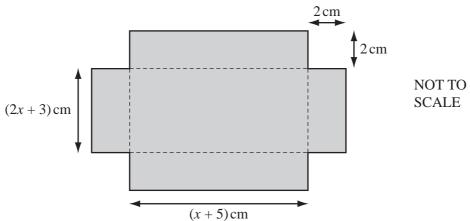
Answer(a)(iii)

[1]

© UCLES 2012 0580/41/O/N/12

			m,		Naths Cloud Co
		13	n	3/	34
(b)	Show that the length <i>CD</i> of one side of the	e pentagon is 8.23 cm	n correct to three si	gm.	Party Pitys
	figures. Answer(b)				15C/01.
	Answer (v)				40,00
					[3]
(c)	Calculate				
	(i) the area of the triangle <i>DOC</i> ,				
		Answer(c)(i)		cm^2	[2]
	(ii) the area of the pentagon ABCDE,				
		Answer(c)(ii)		cm^2	[1]
	(iii) the area of the sector <i>ODC</i> ,				
				2	
	(iv) the length XY .	Answer(c)(iii)		cm ²	[2]
		Answer(c)(iv)		cm	[2]
(d)	Calculate the ratio area of the pentagon ABCDE: area	of the rectangle WV	V7		
	Give your answer in the form $1:n$.	of the rectangle WAT	1 .		
	Give your answer in the form 1. n.				
		Answer(d) $1:$			[5]

hww.mymathscloud.com 8 A rectangular piece of card has a square of side 2 cm removed from each corner.



(a) Write expressions, in terms of x, for the dimensions of the rectangular card before the squares are removed from the corners.

Answer(a)	cm by	cm	[2]
miswer (u)	 CIII Uy	 CIII	14

(b) The diagram shows a net for an open box. Show that the volume, $V \text{cm}^3$, of the open box is given by the formula $V = 4x^2 + 26x + 30$.

Answer(b)

(c) (i) Calculate the values of x when V = 75. Show all your working and give your answers correct to two decimal places.

(ii) Write down the length of the longest edge of the box.

Answer(c)(ii) cm [1]

Question 9 is printed on the next page.

9 Distances from the Sun can be measured in astronomical units, AU. Earth is a distance of 1 AU from the Sun. One AU is approximately 1.496 × 10⁸ km.

The table shows distances from the Sun.

Name	Distance from the Sun in AU	Distance from the Sun in kilometres
Earth	1	1.496 × 10 ⁸
Mercury	0.387	
Jupiter		7.79×10^{8}
Pluto		5.91 × 10°

(a)	Complete the table.	[3]
(b)	Light travels at approximately 300 000 kilometres per second.	

(i) How long does it take light to travel from the Sun to Earth? Give your answer in seconds.

Answer(b)(i)	 S	[2]	l

(ii) How long does it take light to travel from the Sun to Pluto? Give your answer in minutes.

(c) One light year is the distance that light travels in one year (365 days).

How far is one light year in kilometres? Give your answer in standard form.

Answer(c) km [3]

(d) How many astronomical units (AU) are equal to one light year?

Answer(d) AU [2]

Permission to reproduce items where third-party owned material protected by copyright is included has been sought and cleared where possible. Every reasonable effort has been made by the publisher (UCLES) to trace copyright holders, but if any items requiring clearance have unwittingly been included, the publisher will be pleased to make amends at the earliest possible opportunity.

University of Cambridge International Examinations is part of the Cambridge Assessment Group. Cambridge Assessment is the brand name of University of Cambridge Local Examinations Syndicate (UCLES), which is itself a department of the University of Cambridge.

© UCLES 2012 0580/41/O/N/12