

May/June 2019

1 hour



Paper 1 (Core)

# **Cambridge Assessment International Education**

Cambridge International General Certificate of Secondary Education

CANDIDATE NAME		 _				
CENTRE NUMBER			CANDIDATE NUMBER			
MATHEMATICS	<b>S</b>				058	30/11

Candidates answer on the Question Paper.

Additional Materials: Electronic calculator Geometrical instruments

Tracing paper (optional)

## **READ THESE INSTRUCTIONS FIRST**

Write your centre number, candidate number and name on all the work you hand in.

Write in dark blue or black pen.

You may use an HB pencil for any diagrams or graphs.

Do not use staples, paper clips, glue or correction fluid.

DO NOT WRITE IN ANY BARCODES.

Answer all questions.

If working is needed for any question it must be shown below that question.

Electronic calculators should be used.

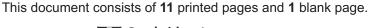
If the degree of accuracy is not specified in the question, and if the answer is not exact, give the answer to three significant figures. Give answers in degrees to one decimal place.

For  $\pi$ , use either your calculator value or 3.142.

At the end of the examination, fasten all your work securely together.

The number of marks is given in brackets [ ] at the end of each question or part question.

The total of the marks for this paper is 56.





© UCLES 2019



1 Write  $\frac{3}{4}$  as a decimal.

[1
----

Work out \$1.20 as a percentage of \$16.

 %	Г17
 / 0	Γı]

3 Factorise 5y - 6py.

4 A bag contains green balls and red balls only. A ball is taken at random from the bag. The probability of taking a green ball is 0.38.

Write down the probability of taking

(a) a red ball,

	Г1	7
 	[1]	П

**(b)** a blue ball.

.....[1]

5	(a)	On Monday the temperature at midday is 4°C and the temperature at	t midnight is $-3$ °C.	
		Work out the difference between these two temperatures.		
			°C [1	.]
	(b)	On Wednesday the temperature at midday is $-1$ °C.		_
	(D)	By 7 pm the temperature has fallen by 4 °C.		
		Work out the temperature at 7 pm.		
			°C [1	.]
_	TD1	1		
6		volume of a cuboid is 180 cm <sup>3</sup> . base is a square of side length 6 cm.		
	Calo	culate the height of this cuboid.		
			cm [2	7
			CIII [2	']
7	Wri	te the following numbers in standard form.		
	(a)	640 000		
			[1	]
	(b)	0.0006		
				-
			[1	. ]

8 Work out.

(a) 
$$\begin{pmatrix} 4 \\ -2 \end{pmatrix} - \begin{pmatrix} 1 \\ 5 \end{pmatrix}$$



**(b)** 
$$6\binom{3}{0}$$

$$\left(\begin{array}{c} \\ \end{array}\right) \qquad [1]$$

9 Asif and Ben share \$2100 in the ratio Asif: Ben = 3:7.

Work out how much Asif receives.

10 The length of a truck, L metres, is 8.2 m, correct to 1 decimal place.

Complete this statement about the value of L.

# 11 Simplify.

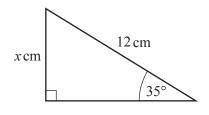
(a) 
$$t^{21} \div t^7$$

.....[1]

**(b)**  $(u^5)^5$ 

.....[1]

12



NOT TO SCALE

The diagram shows a right-angled triangle.

Calculate the value of *x*.

 $x = \dots [2]$ 

13

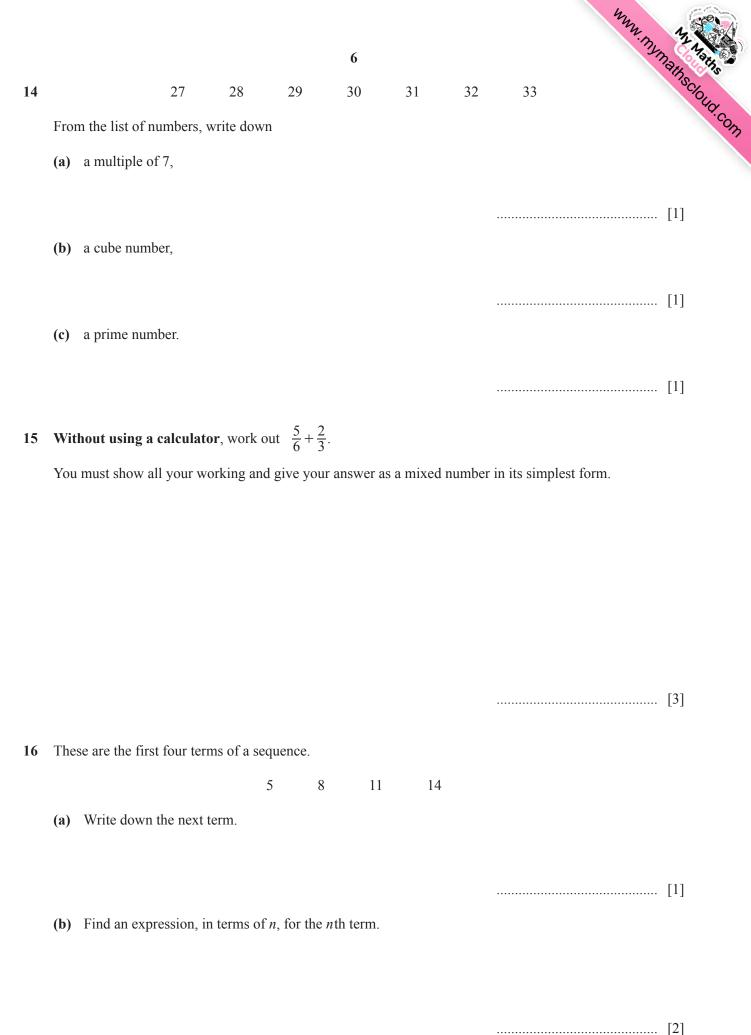
$$p = \frac{1.6 + 9.6^2}{5.9 - 4.3}$$

(a) By writing each number correct to 1 significant figure, work out an estimate for *p*. You must show all your working.

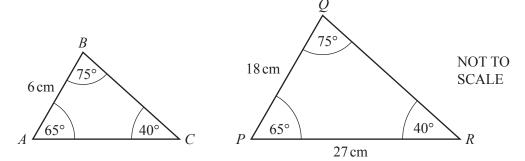
.....[2]

**(b)** Calculate the exact value of p.

.....[1]



© UCLES 2019 0580/11/M/J/19



(a)	Explain why triangle $ABC$ and triangle $PQR$ are similar.	
		[1]
(b)	Find AC.	

$$AC = \dots$$
 cm [2]

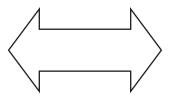
18 A car travels at a constant speed of 20 m/s.

Work out the time it takes for the car to travel 10 km. Give your answer in minutes and seconds.

..... minutes ..... seconds [3]

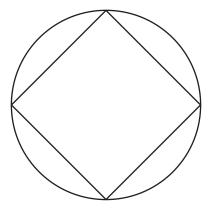
19 (a) On each shape, draw all the lines of symmetry.

**(i)** 



[1]

(ii)



0580/11/M/J/19

[2]

- **(b)** Write down the name of a quadrilateral that has
  - rotational symmetry of order 2

and

• exactly two lines of symmetry.

[1	٦
 LΤ	J

© UCLES 2019

**20** (a) Change 3670 centimetres to metres.

 m [1]

**(b)** The scale drawing shows the positions of town S and town T. The scale is 1 centimetre represents 15 kilometres.





Scale: 1 cm to 15 km

(i) Find the actual distance between these two towns.

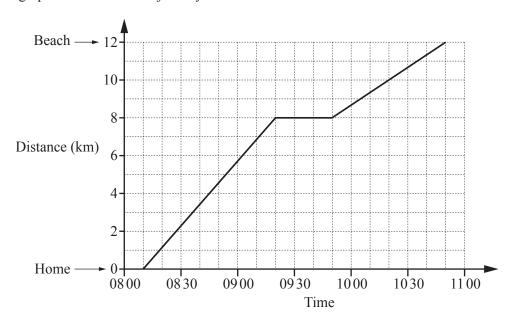
.....km [2]

(ii) Measure the bearing of town T from town S.

.....[1]

WWW. TO WAR THE COUNTY OF THE STREET OF THE

21 The travel graph shows Michael's journey from his home to the beach.



(a) At what time did he start his journey?

 Г1	٦
 1	П

**(b)** On the journey he stopped for a rest.

(i) Find the distance he was from home when he stopped for a rest.

 1	Г1 Т
кm	

(ii) For how many minutes did he stop?

	E 4 7
min	III
	L ^ J

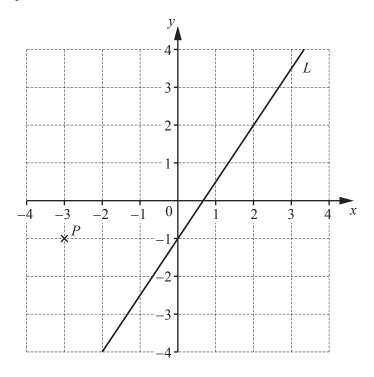
(c) Explain how the graph shows that Michael travelled faster before he stopped than after he stopped.

[11]

© UCLES 2019 0580/11/M/J/19

# WWW. Thymathscloud.com

22 The diagram shows a point P and a line L.



(a) Write down the co-ordinates of point P.

1																			١	)	Г	1	٦
l			 				 	 	,				 			 			J	,	ı	I	ı

**(b)** Find the gradient of line L.

									 			 			 						2	2	

(c) Write down the equation of line L in the form y = mx + c.

$$y =$$
 [2]

### **BLANK PAGE**

MANNA MARIAS CIOLID. COM

Permission to reproduce items where third-party owned material protected by copyright is included has been sought and cleared where possible. Every reasonable effort has been made by the publisher (UCLES) to trace copyright holders, but if any items requiring clearance have unwittingly been included, the publisher will be pleased to make amends at the earliest possible opportunity.

To avoid the issue of disclosure of answer-related information to candidates, all copyright acknowledgements are reproduced online in the Cambridge Assessment International Education Copyright Acknowledgements Booklet. This is produced for each series of examinations and is freely available to download at www.cambridgeinternational.org after the live examination series.

Cambridge Assessment International Education is part of the Cambridge Assessment Group. Cambridge Assessment is the brand name of the University of Cambridge Local Examinations Syndicate (UCLES), which itself is a department of the University of Cambridge.

© UCLES 2019 0580/11/M/J/19