

Cambridge International Examinations Cambridge International General Certificate of Secondary Education

	CANDIDATE NAME		
	CENTRE NUMBER	CANDIDATI NUMBER	Ξ
*	MATHEMATICS		0580/31
	Paper 3 (Core)		May/June 2017
			2 hours
	Candidates answe	er on the Question Paper.	
х р л л л л л л л	Additional Materia	Ils: Electronic calculator Geometrical instrur Tracing paper (optional)	nents

READ THESE INSTRUCTIONS FIRST

Write your Centre number, candidate number and name on all the work you hand in.

Write in dark blue or black pen.

You may use an HB pencil for any diagrams or graphs.

Do not use staples, paper clips, glue or correction fluid.

DO NOT WRITE IN ANY BARCODES.

Answer all questions.

If working is needed for any question it must be shown below that question.

Electronic calculators should be used.

If the degree of accuracy is not specified in the question, and if the answer is not exact, give the answer to three significant figures. Give answers in degrees to one decimal place.

For π , use either your calculator value or 3.142.

At the end of the examination, fasten all your work securely together.

The number of marks is given in brackets [] at the end of each question or part question. The total of the marks for this paper is 104.

This document consists of 16 printed pages.



www.mymathscloud.com



[1]

- Camilla joins a soccer club. The total cost of joining is made up of membership, kit and travel.
 - (a) The ratio membership : kit : travel = 3 : 5 : 6. The cost of membership is \$78.
 - (i) Show that the total cost of joining is \$364.

(ii) Calculate the cost of the kit and the cost of the travel.

Kit = \$[3]

(b) Camilla's father pays $\frac{10}{13}$ of the \$364. Camilla pays the rest.

Calculate how much she pays.

\$[2]

(c) Camilla's brother joins the soccer club. He receives a 12% discount on the \$364 because he is younger than Camilla.

Calculate the total cost of joining for him.

\$[2]

(d) During the year, Camilla's team played 24 matches. The table gives some information about the results of these matches.

Played	Won	Drawn	Lost
24	W	6	L

(i) Write down an equation, in terms of *W* and *L*, for the number of matches played.

.....[1]

www.mymathscloud.com

(ii) Points are given when a team wins or draws a match.

The points are

Match won	3 points
Match drawn	1 point
Match lost	0 points.

The team has a total of 54 points.

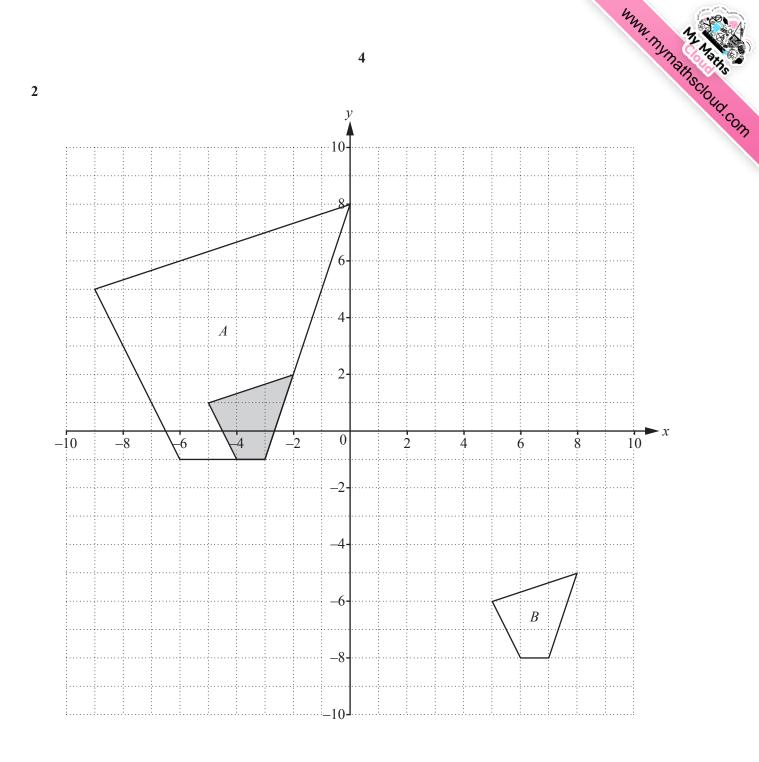
Write down an equation, in terms of *W*, for the total points given.

.....[1]

(iii) Work out the value of W and the value of L.

W =

L =[3]



(a) Write down the mathematical name of the shaded polygon.

.....[1]

(b)	5 Describe fully the single transformation that maps the shaded polygon onto polygon <i>A</i> .	Mathscioud.com
(c)	Describe fully the single transformation that maps the shaded polygon onto polygon <i>B</i> .	
		[2]
(d)	On the grid, draw the reflection of the shaded polygon in the line $x = 2$.	[2]
(e)	On the grid, draw the rotation of the shaded polygon through 90° anti-clockwise about the origin.	[2]

- www.mymathscloud.com 6 Francis asks 30 families how many children they have. The table shows the results. Number of children in each family 0 1 2 3 4 5 Number of families 9 4 6 6 2 3 Write down the mode. (i) **(a)**[1]
 - (ii) Find the median.

3

(iii) Calculate the mean.

	[2]
 	[]]

.....[1]

(iv) Complete the bar chart, including the vertical scale.

Number of families 0 1 2 3 4 5

Number of children in each family



[2]

(b) Francis also recorded the age group and gender of the children aged 12 or less. The information is shown in the table.

	Age 4 and younger	Age 5 to 8	Age 9 to 12	Total
Male			9	
Female	11			36
Total		30	20	75

7

Complete the table.

(c) Francis displays the results for the totals of each age group on a pie chart. The sector angle for the group 'Age 4 and younger' is 120°.

Calculate the sector angle for

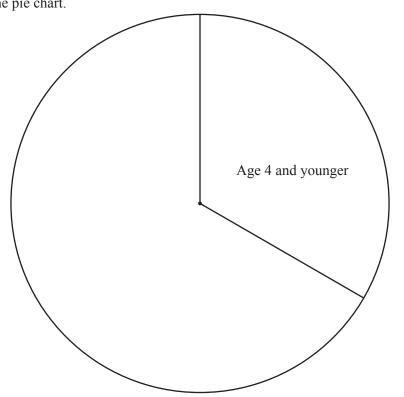
(i) age 5 to 8,

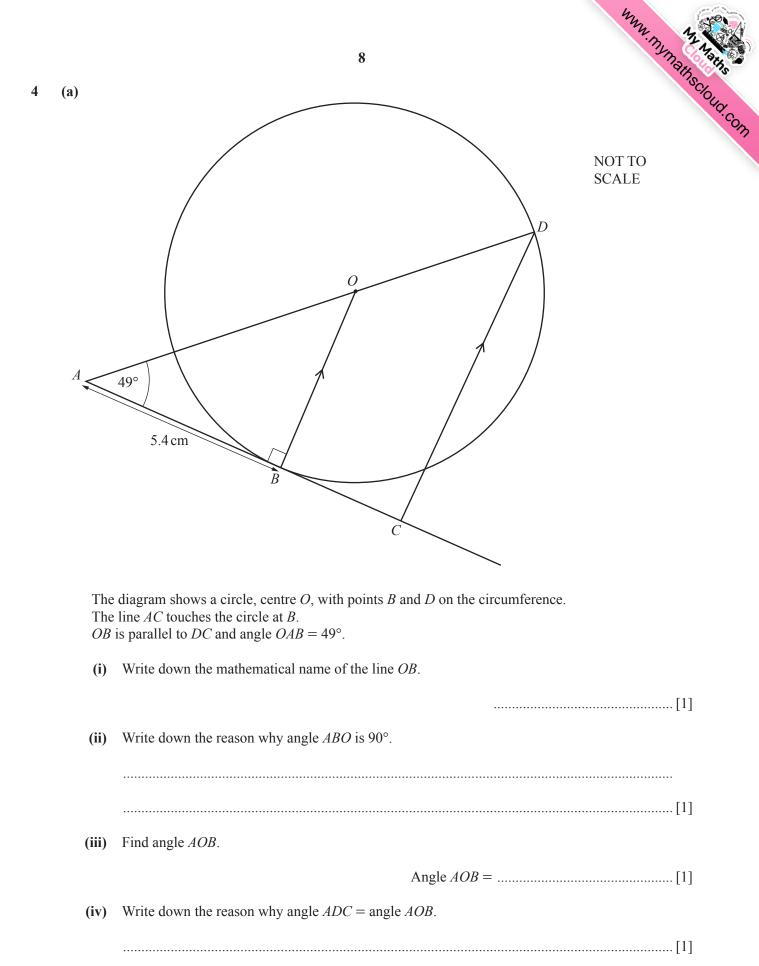
(ii) age 9 to 12.

.....[1]


.....[2]

(d) Complete the pie chart.

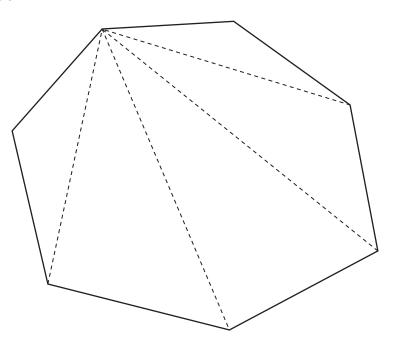




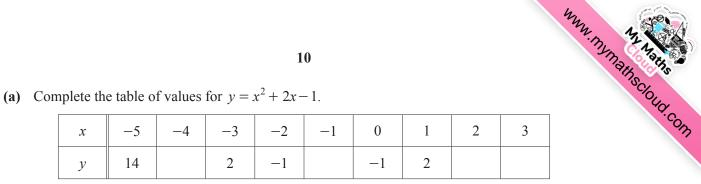
- (v) Complete the statement using a mathematical word.
 - Triangle *AOB* is to triangle *ADC*. [1]



(b) Here is a polygon with 7 sides.

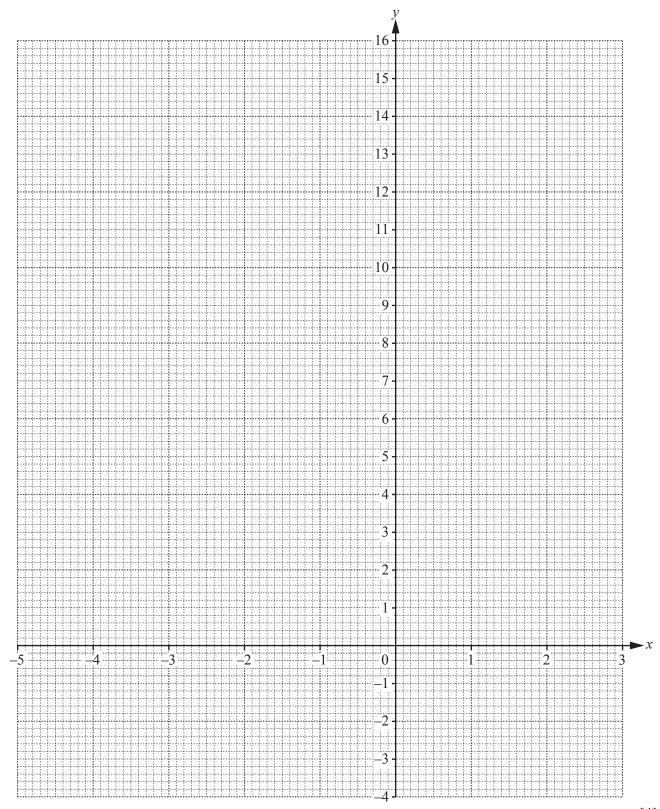


Show that the sum of the interior angles of this polygon is 900°.



10

(b) On the grid, draw the graph of $y = x^2 + 2x - 1$ for $-5 \le x \le 3$.



5

[3]

11(c) (i) On the grid, draw the line of symmetry.(ii) Write down the equation of the line of symmetry.(iii) Write down the equation of the line of symmetry.(iii) Write down the points (-5, 7) and (0, -3) and join them with a straight line, L.(2)(ii) Write down the x co-ordinate of each point where the line L crosses the graph of $y = x^2 + 2x - 1$.

 $x = \dots [2]$

(iii) Work out the gradient of the line *L*.

.....[2]



- 6 Eduardo goes to the Theatre. He leaves his house at twenty-five minutes to six in the evening.
 - (a) Write down this time using the 24-hour clock.
 - (b) He travels to the Theatre by bus. Part of the timetable is shown below.

Belmont Road	1740	1815	1850
Railway Station	1747	1820	1857
Leisure Centre	1759	1834	1907
Theatre	1805	1840	1912
Bus Station	1816	1848	1922

It takes Eduardo 16 minutes to walk to the Railway Station from his house.

(i) Find the time he arrives at the Railway Station.

.....[1]

(ii) He gets on the next bus to the Theatre.

Find the time he arrives at the Theatre.

.....[1]

(iii) The 1850 bus from Belmont Road takes the least time to travel to the Bus Station.Work out how many minutes quicker this journey is than the journey on the 1740 bus.

.....min [2]

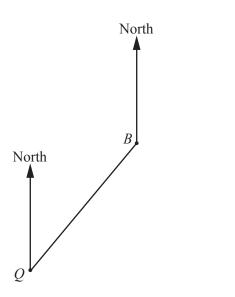
(iv) The distance from Belmont Road to the Bus Station is 8.5 km.

Calculate the average speed for the bus leaving Belmont Road at 1740. Give your answer in kilometres per hour, correct to 1 decimal place.

 Here is a sequence of diagrams m A dot is shown at the junction of t A cross is shown at the junction o 	hree lines.	13 lentical rect	tangles.			www.mymainscioud.com
Diagram 1 Diagram 2	Di	agram 3			Diagram 4	
(a) Write down the order of rota	tional symm	etry of Dia	agram 1.			F43
						[1]
(b) Complete Diagram 4 using d	ots and cros	sses.				[1]
(c) Complete the table for Diagr	am 4 and D	iagram 5.				
Diagram	1	2	3	4	5	
Number of dots	0	4	10			
Number of crosses	4	6	8			
(d) (i) Describe, in words, the		-	_			[3]
(ii) The expression for the						[*]
Find the number of dots		-				
						[2]
(e) (i) Write down an expressi	on for the m	umber of c	rosses in D			ل ^ل ا
						[2]
(ii) Diagram n has 100 cros	ses.					
Find the value of <i>n</i> .						
				<i>n</i> =		[2]
© UCLES 2017	(0580/31/M/J/17	7			[Turn over



8 The scale drawing shows the positions of Bogota (B) and Quito (Q). The scale is 1 centimetre represents 150 kilometres.



Scale: 1 cm to 150 km

(a) (i) Measure the length of the line BQ.

		cm [1]
(ii)	Work out the actual distance from Bogota to Quito.	
(iii)	Measure the bearing of Quito from Bogota.	
		[1]
· · ·	lane leaves Quito and flies straight to Manaus. naus is 2100 km on a bearing of 100° from Quito.	
On	the scale drawing, mark the position of Manaus (M) .	[3]

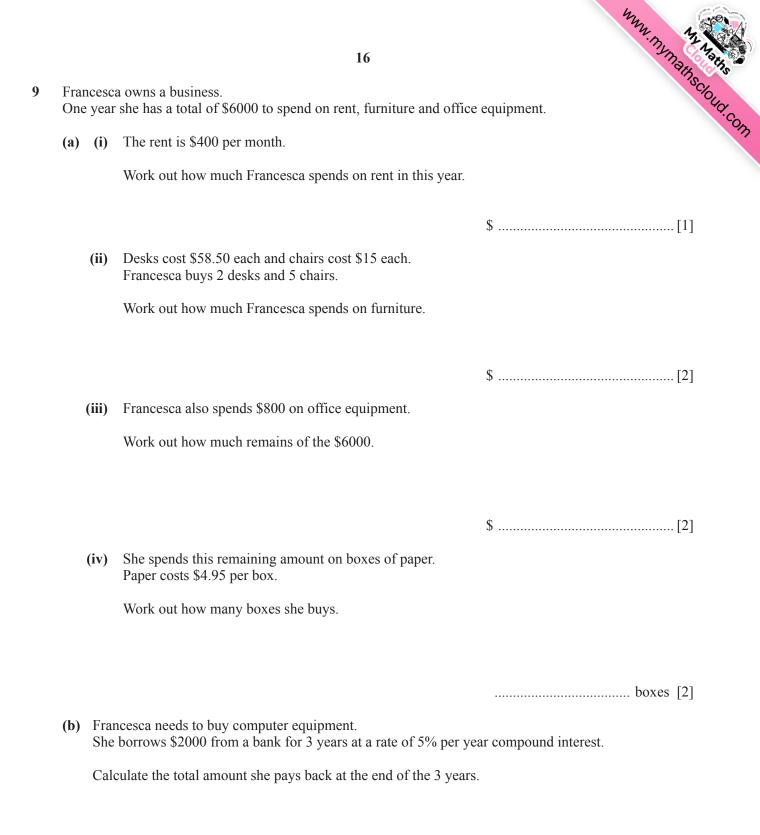
- (c) The plane flies the 2100 km from Quito to Manaus at an average speed of 550 km/h.Calculate the time taken for this flight
 - (i) in hours, correct to 3 significant figures,

.....h [2]

(ii) in hours and minutes, correct to the nearest minute.

.....hmin [1]

Question 9 is printed on the next page.



ά	г	21
- N	1	3 I
U U	 	21

Permission to reproduce items where third-party owned material protected by copyright is included has been sought and cleared where possible. Every reasonable effort has been made by the publisher (UCLES) to trace copyright holders, but if any items requiring clearance have unwittingly been included, the publisher will be pleased to make amends at the earliest possible opportunity.

To avoid the issue of disclosure of answer-related information to candidates, all copyright acknowledgements are reproduced online in the Cambridge International Examinations Copyright Acknowledgements Booklet. This is produced for each series of examinations and is freely available to download at www.cie.org.uk after the live examination series.

Cambridge International Examinations is part of the Cambridge Assessment Group. Cambridge Assessment is the brand name of University of Cambridge Local Examinations Syndicate (UCLES), which is itself a department of the University of Cambridge.