



UNIVERSITY OF CAMBRIDGE INTERNATIONAL EXAMINATIONS General Certificate of Education Ordinary Level

CANDIDATE NAME					
CENTRE NUMBER			CANDIDATE NUMBER		

0565991675

MATHEMATICS (SYLLABUS D)

4024/01

Paper 1 October/November 2009

2 hours

Candidates answer on the Question Paper.

Additional Materials: Geometrical instruments

READ THESE INSTRUCTIONS FIRST

Write your Centre number, candidate number and name on all the work you hand in.

Write in dark blue or black pen.

You may use a pencil for any diagrams or graphs.

Do not use staples, paper clips, highlighters, glue or correction fluid.

DO NOT WRITE IN ANY BARCODES.

Answer all questions.

If working is needed for any question it must be shown in the space below that question. Omission of essential working will result in loss of marks.

NEITHER ELECTRONIC CALCULATORS NOR MATHEMATICAL TABLES MAY BE USED IN THIS PAPER.

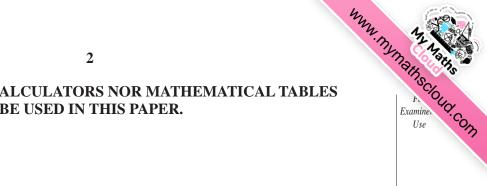
The number of marks is given in brackets [] at the end of each question or part question. The total of the marks for this paper is 80.

For Examiner's Use

This document consists of 23 printed pages and 1 blank page.



NEITHER ELECTRONIC CALCULATORS NOR MATHEMATICAL TABLES MAY BE USED IN THIS PAPER.



1 (a) Evaluate
$$\frac{2}{3} - \frac{4}{7}$$
.

(b) Evaluate $1\frac{1}{3} \times \frac{5}{8}$, giving your answer in its simplest form.

2 (a) Add brackets to the equation in the answer space to make it correct.

Answer (a)
$$4 + 6 \times 7 - 5 = 16$$
 [1]

(b) Find the value of 27×0.002 .

Arrange these values in order of size, starting with the smallest. 3

 $\frac{9}{20}$

0.39

46%

 $\frac{2}{5}$

The numbers 294 and 784, written as the product of their prime factors, are 4

 $294 = 2 \times 3 \times 7^2$, $784 = 2^4 \times 7^2$.

$$784 = 2^4 \times 7^2$$

Find

(a) the largest integer which is a factor of both 294 and 784,

Answer (a)[1]

(b) $\sqrt{784}$.

Answer (b)[1]

this Ty.
100
2

5	(a)	The local time in Singapore is 7 hours ahead of the local time in London. A flight to London leaves Singapore at 03 00 local time. The flight takes 12 hours and 45 minutes. What is the local time in London when it arrives?
	(b)	Answer (a)[1] Mai changes £250 into dollars.
	(0)	The exchange rate is $\pounds 1 = \$3.10$. How many dollars does she receive?

Answer (b) \$[1]

6 y is inversely proportional to x. Given that y = 250 when x = 4, find y when x = 80.

Answer $y = \dots [2]$

7 Tom estimated the population of five countries in 2020. The table below shows these estimates.

Country	Population
Australia	2.35×10^{7}
Brazil	1.95×10^{9}
China	1.4×10^{9}
Japan	1.36×10^{8}
United Kingdom	6.9×10^{7}

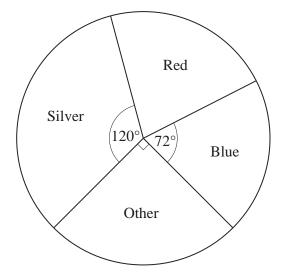
(a)	Which country did he estimate would have a population about 20 times that of the United
	Kingdom?

Anguan	(a)		Г11
Answei	(u)	•••••	Γī]

(b) How many more people did he estimate would be in Japan than in Australia? Give your answer in standard form.

Answer (b)[2]

8 The colours of the cars which passed a house were noted. The results are shown in the pie chart below.



There were 12 blue cars.

How many cars

(a) passed the house,

Answer (a)[1]

(b) were red?

Answer (b)[2]

9 The force acting on an object during a collision is given by the formula

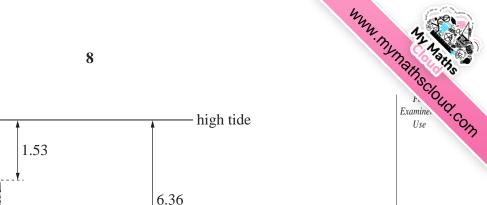
$$F = \frac{mv - mu}{t}.$$

(a) Given that m = 4, v = 5, u = 3 and t = 0.01, find the value of F.

Answer (a)
$$F =[1]$$

(b) Rearrange the formula to make m the subject.

Answer (b)
$$m =[2]$$



The sea level at high tide is 1.53 m above a ledge, L, on a cliff. At low tide the sea level is 6.36 m below the sea level at high tide.

(a) How far below L is the sea level at low tide?

- **(b)** On a certain day, high tide is at 0732. After 2 hours and 34 minutes, the sea level has dropped $\frac{1}{3}$ of the distance between high tide and low tide.
 - (i) At what time does the sea reach this level?

(ii) How far below L is the sea level at this time?

Answer (b)(ii) m [1]

11 The table below shows the number of pets owned by 20 families.

Number of pets	0	1	2	3	4	5	6	7
Number of families	2	5	3	2	4	1	1	2

Find

(a)	the	modal	number	of	pets.
()		1110 0001	11071110 01	-	P · · · ·

(b) the mean number of pets.

12 Given that f(x) = 4x - 7, find



Answer (a)
$$f(\frac{1}{2}) = \dots [1]$$

(b) the value of p when f(p) = p.

13 (a) Express $\frac{2m}{5} + \frac{m}{4}$ as a single fraction in its simplest terms.

(b) Solve the inequality 5(x+4) < 7x.

my.		
The.	201	
mm. My.	Path	The second
	V. C.Y.	Dua.
	Examine, Use	40,COV
		1

14 (a) Find the coordinates of the point where the line 2y = 3x + 15 crosses the y-axis.

Answer (a) (...... [1]

(b) The coordinates of the points P and Q are (-1, 10) and (3, 4) respectively.

Find

(i) the gradient of PQ,

Answer (b)(i)[1]

(ii) the midpoint of PQ.

$$\mathbf{a} = \begin{pmatrix} 3 \\ -4 \end{pmatrix} \qquad \qquad \mathbf{b} = \begin{pmatrix} -1 \\ 7 \end{pmatrix}$$



(a) Express $\mathbf{a} + 2\mathbf{b}$ as a column vector.

Answer (a)
$$\mathbf{a} + 2\mathbf{b} = \begin{pmatrix} \\ \end{pmatrix}$$
 [1]

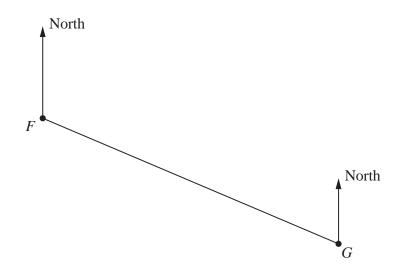
(b) (i) Find |a|.

Answer (b)(i)
$$|a| =[1]$$

(ii) Given that $\frac{|\mathbf{b}|}{|\mathbf{a}|} = \sqrt{n}$, where *n* is an integer, find the value of *n*.

The scale drawing below shows the positions of two towns, *F* and *G*. It is drawn to a scale of 1 cm to 3 km.

Answer (b)



- (a) Find
 - the distance, in kilometres, between towns F and G,

Answer (a)(i) km [1]

(ii) the bearing of G from F.

Answer (a)(ii)[1]

(b) Town H is to the North of the line FG. It is $19.5 \,\mathrm{km}$ from F and $15 \,\mathrm{km}$ from G. On the diagram above, find and label the position of H.

[1]

The table below shows the distribution of the length, in metres, of cars in a car park. **17**

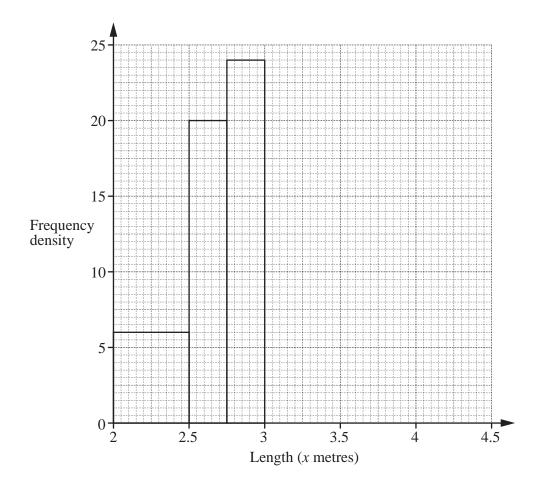
The table belo	ow shows the dis	tribution of the le	14 ength, in metres,	of cars in a car p	ark.	Examine. Use
Length (x metres)	$2 \le x < 2.5$	$2.5 \le x < 2.75$	$2.75 \le x < 3$	$3 \le x < 3.5$	$3.5 \le x < 4.5$	J.h
Number of cars	3	5	p	8	4	

(:	a) -	Use	the	histo	gram	in	the	answer	space	to	find	\boldsymbol{n}

Answer (a)
$$p =[1]$$

(b) Complete the histogram.

Answer (b)



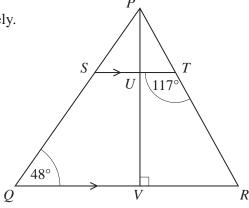
[2]

www.my.mainscloud.com

18 The diagram shows the triangle *PQR*.

The points S and T lie on the lines PQ and PR respectively.

The line ST is parallel to the line QR.



(a) $\hat{STR} = 117^{\circ}$ and $\hat{SQR} = 48^{\circ}$. Find \hat{QPR} .

Answer (a)
$$\hat{QPR} =[1]$$

(b) U and V are points on ST and QR respectively. PUV is a straight line with 2PU = UV and $P\hat{V}R = 90^{\circ}$.

Find

(i) PU: PV,

(ii) the ratio of the area of triangle *PQR* to the area of the trapezium *STRQ*.

Answer (b)(ii)......[2]

2.2	4	800
v.mymal	6	
4	1/2	18. J
	'SC/	
Fr	F. amine	40

Use

19 (a) Factorise completely

(i)
$$21a^2 - 14a$$
,

Answer	(a)(i)	 [1]

(ii)
$$x^2 - 3x - 40$$
.

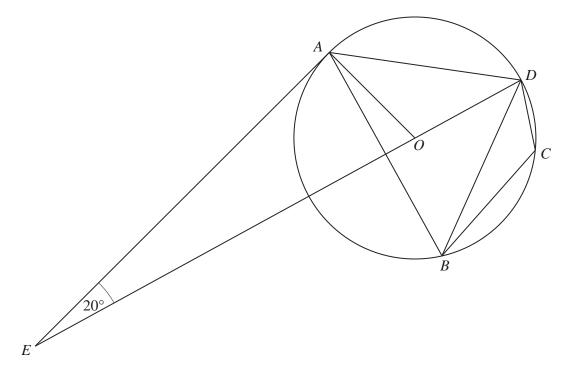
(b) Given that y = 3 is a solution of the equation $2y^2 + ky - 27 = 0$, find the other solution.

© UCLES 2009

N. M. Maths Maths

Examines

Use



The quadrilateral *ABCD* has its vertices on the circumference of a circle. *AE* is a tangent to the circle and $\hat{AED} = 20^{\circ}$. The centre of the circle, *O*, lies on the straight line *DE*.

(a) Find \hat{ADO} .

Answer (a)
$$\hat{ADO} =[2]$$

- **(b)** Given that DE is the perpendicular bisector of AB and $D\hat{B}A = 55^{\circ}$,
 - (i) write down $B\hat{A}D$,

Answer (b)(i)
$$B\hat{A}D =[1]$$

(ii) find $B\hat{C}D$.

Answer (b)(ii)
$$B\hat{C}D = \dots [1]$$

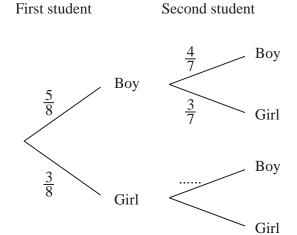
www.my.mainscloud.com

21 In a group of 8 students there are 5 boys and 3 girls.

Two students are chosen at random.

The tree diagram shows the possible outcomes and their probabilities.

Answer (a)



(a) Complete the tree diagram.

[1]

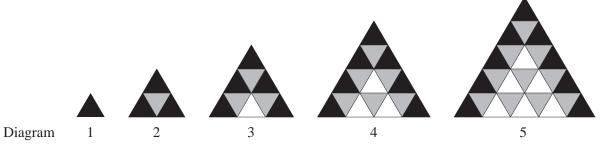
- (b) Expressing each answer as a fraction in its lowest terms, find the probability that
 - (i) two boys are chosen,

Answer (b)(i)[1]

(ii) at least one boy is chosen.

Answer (b)(ii)[2]

The diagrams below show small black, grey and white triangles forming a pattern. 22



The table below shows the number of triangles in each diagram.

Answer (a)

Diagram (n)	1	2	3	4	5	6
Small triangles	1	4	9	16	25	
Black triangles	1	3	5	7	9	
Grey triangles	0	1	3	6	10	
White triangles	0	0	1	3	6	10

(a) Complete the column for Diagram 6.

[2]

- (b) Write an expression, in terms of n, for the number of
 - (i) small triangles in Diagram n,

Answer (*b*)(i)[1]

black triangles in Diagram n. (ii)

Answer (b)(ii)[1]

www.my.mainscloud.com

23 (a)

Paris to Creil
Adult 25 euros

Paris to Creil Child 17.50 euros

During a visit to France, a family took a train from Paris to Creil. The cost of an adult ticket was 25 euros and the cost of a child ticket was 17.50 euros.

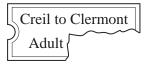
(i) How much did it cost for a family of 2 adults and 3 children?

Answer (a)(i) euros [1]

(ii) Express the cost of a child ticket as a percentage of the cost of an adult ticket.

Answer (a)(ii) % [2]

(b)



Creil to Clermont
Child 12 euros

At Creil the family changed trains and travelled to Clermont.

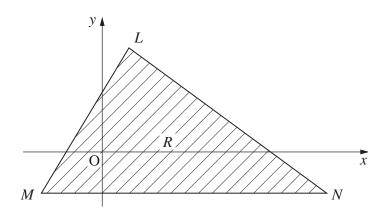
The cost of a child ticket was 12 euros.

The cost of a child ticket was 60% of the cost of an adult ticket.

What was the cost of an adult ticket?

Answer (b) euros [2]

24 The diagram below shows triangle *LMN*.



The equations of the lines LM and LN are 2y = 3x + 5 and x + 4y = 24 respectively.

(a) Solve the simultaneous equations x + 4y = 24, 2y = 3x + 5.

Hence write down the coordinates of L.

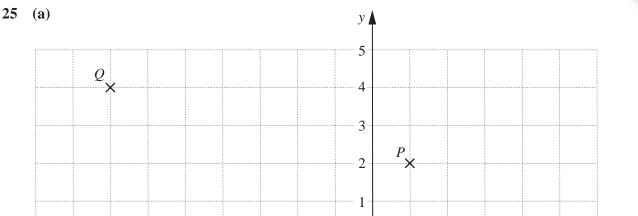
Answer (a) (...... [3]

(b) M is (-3,-2) and MN is parallel to the x-axis. The shaded region, R, **inside** triangle LMN, is defined by three inequalities. One of these is 2y < 3x + 5. Write down the other two inequalities.

Answer (b)

	•		•		•	•	•		•		•	•	•		•				•	•			2	2	





The grid above shows the points P(1,2) and Q(-7,4).

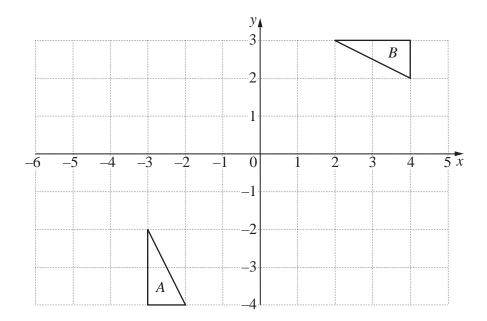
(i) P can be mapped onto Q by a translation. Write down its column vector.

Answer (a)(i)
$$\qquad \left(\begin{array}{c} \\ \end{array} \right)$$
 [1]

(ii) P can also be mapped onto Q by an enlargement, centre (5,1). Write down its scale factor.

Answer	(a)(ii)	 ٢1	1
AIISWEI	(u)(11)	 1	- 1

(b)



The diagram shows triangles *A* and *B*.

(i)	Describe fully	the single	transformation	that maps	triangle A	onto triangle B .

Answer (b)(i)[1]	
----------------	----	--

(ii) Triangle A can also be mapped onto triangle B by a reflection in the line x = -1 followed by a rotation. Write down the centre of this rotation.

Answer	(b)(ii)	()	[2]

BLANK PAGE

WW. My Walls Cloud Com

Permission to reproduce items where third-party owned material protected by copyright is included has been sought and cleared where possible. Every reasonable effort has been made by the publisher (UCLES) to trace copyright holders, but if any items requiring clearance have unwittingly been included, the publisher will be pleased to make amends at the earliest possible opportunity.