

# UNIVERSITY OF CAMBRIDGE INTERNATIONAL EXAMINATIONS General Certificate of Education Ordinary Level

NS NS NS COM

CANDIDATE NAME					
CENTRE NUMBER			CANDIDATE NUMBER		

### **ADDITIONAL MATHEMATICS**

4037/02

Paper 2

For Examination from 2013

SPECIMEN PAPER

2 hours

Candidates answer on the Question Paper.

No Additional Materials are required.

#### **READ THESE INSTRUCTIONS FIRST**

Write your Centre number, candidate number and name on all the work you hand in.

Write in dark blue or black pen.

You may use a pencil for any diagrams or graphs.

Do not use staples, paper clips, highlighters, glue or correction fluid.

Answer all the questions.

Give non-exact numerical answers correct to 3 significant figures, or 1 decimal place in the case of angles in degrees, unless a different level of accuracy is specified in the question.

The use of an electronic calculator is expected, where appropriate.

You are reminded of the need for clear presentation in your answers.

At the end of the examination, fasten all your work securely together.

The number of marks is given in brackets [ ] at the end of each question or part question.

The total number of marks for this paper is 80.



# Mathematical Formulae

## 1. ALGEBRA

Quadratic Equation

For the equation  $ax^2 + bx + c = 0$ ,

$$x = \frac{-b \pm \sqrt{b^2 - 4ac}}{2a}.$$

Binomial Theorem

$$(a+b)^{n} = a^{n} + \binom{n}{1}a^{n-1}b + \binom{n}{2}a^{n-2}b^{2} + \dots + \binom{n}{r}a^{n-r}b^{r} + \dots + b^{n},$$

where *n* is a positive integer and  $\binom{n}{r} = \frac{n!}{(n-r)!r!}$ .

## 2. TRIGONOMETRY

Identities

$$\sin^2 A + \cos^2 A = 1.$$

$$\sec^2 A = 1 + \tan^2 A.$$

$$\csc^2 A = 1 + \cot^2 A.$$

Formulae for  $\triangle ABC$ 

$$\frac{a}{\sin A} = \frac{b}{\sin B} = \frac{c}{\sin C}.$$

$$a^2 = b^2 + c^2 - 2bc \cos A.$$

$$\Delta = \frac{1}{2} bc \sin A.$$

Given that  $\mathbf{A} = \begin{pmatrix} 13 & 6 \\ 7 & 4 \end{pmatrix}$ , find the inverse matrix  $\mathbf{A}^{-1}$  and hence solve the simultaneous equation

$$13x + 6y = 41,$$
  
$$7x + 4y = 24.$$

Variables x and y are connected by the equation  $y = (2x - 9)^3$ . Given that x is increasing at the rate of 4 units per second, find the rate of increase of y when x = 7. [4]

3 Find the set of values of m for which the line y = mx + 2 does not meet the curve  $y = x^2 - 2$ 

4 (a) A sports team of 3 attackers, 2 centres and 4 defenders is to be chosen from a squad of 5 attackers, 3 centres and 6 defenders. Calculate the number of different ways in which this can be done. [3]

of the six nations cloud com

(b) How many different 4-digit numbers greater than 3000 can be formed using the standard 1, 2, 3, 4, 5 and 6 if no digit can be used more than once?

5 (i) Differentiate  $x \ln x$  with respect to x.

[2]

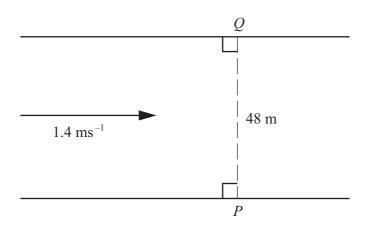
(ii) Hence find  $\int \ln x \, dx$ .

[3]

6 Solve the following equations.

(i) 
$$\frac{4^x}{2^{5-x}} = \frac{2^{4x}}{8^{x-3}}$$

(ii) 
$$\lg (2y + 10) + \lg y = 2$$



The diagram shows a river with parallel banks. The river is 48 m wide and is flowing with a speed of  $1.4 \text{ ms}^{-1}$ . A boat travels in a straight line from a point P on one bank to a point Q which is on the other bank directly opposite P. It is given that the boat takes 10 seconds to cross the river.

(i) Find the speed of the boat in still water.

[4]

www.mymathscloud.com

(ii) Find the angle to the bank at which the boat should be steered.

[2]

8 The function f is defined, for  $0 \le x \le 2\pi$ , by

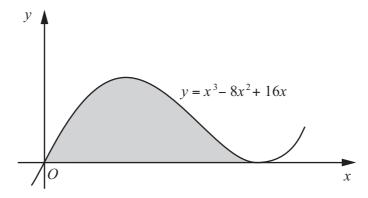
$$f(x) = 3 + 5 \sin 2x$$
.

State

Sketch the graph of 
$$y = f(x)$$
. [3]

9 The line y = 2x - 9 intersects the curve  $x^2 + y^2 + xy + 3x = 46$  at the points A and B. equation of the perpendicular bisector of AB.

www.nymainscloud.com



The diagram shows part of the curve  $y = x^3 - 8x^2 + 16x$ .

(i) Show that the curve has a minimum point at (4, 0) and find the coordinates of the maximum point. [4]

hun. ny naths cloud. com

(ii) Find the area of the shaded region enclosed by the x-axis and the curve.

[3]

11 The table shows experimental values of two variables x and y.

x	2	4	6	8	
у	2.25	0.81	0.47	0.33	

(i) On the graph paper below, plot xy against  $\frac{1}{x}$  and draw a straight line graph.

xy		
$\frac{1}{x}$		

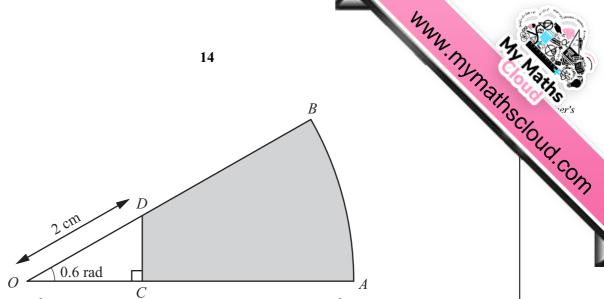
					*********			
						-1	<del></del>	
			<u> </u>			- <u> - - - -</u>		1-1-1-1-1-1-1-1
			<del></del>					
			.	*	-1-1-1-1-1-1-1-1-1-1			-1111111
1-				<u> </u>				
<b>!</b>	<del></del>		<del></del>	<del></del>				
	· } - · } - · } - · } - · } - · } - · } - · } - · } - · } - · } - · } - · } - · } - · } - · } - · } - · } - · }		·   -     -	· · · · · · · · · · · · · · · · · · ·				·   -   -
	<del>! ! ! ! ! ! ! ! ! ! ! ! !</del> ! !	- <del> - - - - - - - - - - -</del>	<del></del>	<del>! ! ! ! ! ! ! ! ! <b>!</b> ! ! !</del>	<del></del>	<del></del>	<del></del>	++++++
[-]-]-]-]-]-]-]-]-								
\$	· ! - · ! -			\$-\$-\$-\$-\$-\$-\$-\$-\$-\$-\$-\$-\$-			}	
				<u> </u>				
				}				
			<u> </u>					
<b>!</b>	<del> - - - - - - - - - - - - - - - - - - -</del>		<del></del>	<del> </del>				
							<del>-</del>	
	· · · · · · · · · · · · · · · · · · ·		1-1-1-1-1-1-1-1-1-1-1-1-1-1-1-1-1-1-1-	; ; ; ; ; ; ; ; ; ; ; ; ; ; ; ; ; ; ;				
}	.   -   -                       -                       -                       -             -			\$-\$-\$-\$-\$-\$-\$-\$-\$-\$-\$-\$-\$- \$-\$-\$-\$-\$-\$-				
<b>!</b>	<del></del>		<del></del>	<del>!-:-:-:-:-:-:-:</del>	<u> </u>		<del>-</del>	+
<b>}-</b>              -	<del></del>		<del></del>	<del>}-}-}-</del>				
							<del>-</del>	
			<u> </u>					
<b>!</b>	<del>!-!-}-}-</del>		<del></del>	<del></del>		- <del> - - - - - - -</del>		
}								
1-				}				
	<del></del>		<del></del>	<del>!-:-:-:-:-:-:-:</del>	<u> </u>			
	<del></del>		<del></del>	<del></del>	<del></del>	- <del> - - - - - - -</del>		
<u> </u>						-1-1-1-1-1-1-1-1-1-1-1-	<del>-</del>	1-1-1-1-1-1-1-1-1
			<u> </u>					
<b>!</b>			<del></del>	<del></del>		- <del> - - - - - - - -</del>		
	· · · · · · · · · · · · · · · · · · ·			+-+-+-+-+-+-+-+-+-+-+-+-+-+-+-+-+-+-+-				
	·;··;··;··;··;··;··;··;··;··;··;··;··;·			;-;-;-;-;-;-;-;-;-;-;-;-;-;-;-;-;-;-;-				· · · · · · · · · · · · · · · · · · ·
1-			1-1-1-1-1-1-1-1-1-1-1	*-*- <del> </del> - - - - - - - - - - - - - - - - - -				1-1-1-1-2-2-2-1-1-1
<u> </u>	<u></u>		<u> </u>	<del></del>				
				<u> </u>				

(ii) Use your graph to express y in terms of x.

www.mymathscloud.com

(iii) Estimate the value of x and of y for which xy = 4.

[3]



The diagram shows a sector AOB of a circle with centre O and radius 6 cm. Angle AOB = 0.6radians. The point D lies on OB such that the length of OD is 2 cm. The point C lies on OA such that *OCD* is a right angle.

6 cm

(i) Show that the length of OC is approximately 1.65 cm and find the length of CD. [4] (ii) Find the perimeter of the shaded region.

(iii) Find the area of the shaded region.

[3]

16

**BLANK PAGE** 

www.mymarhscloud.com

Permission to reproduce items where third-party owned material protected by copyright is included has been sought and cleared where possible. Every reasonable effort has been made by the publisher (UCLES) to trace copyright holders, but if any items requiring clearance have unwittingly been included, the publisher will be pleased to make amends at the earliest possible opportunity.

University of Cambridge International Examinations is part of the Cambridge Assessment Group. Cambridge Assessment is the brand name of University of Cambridge Local Examinations Syndicate (UCLES), which is itself a department of the University of Cambridge.